# 2020 Offender Profile



**Alaska Department of Corrections** 

Division of Administrative Services http://www.correct.state.ak.us/administrative-services/

#### Mission Statement

The Alaska Department of Corrections provides secure confinement, reformative programs, and aprocess of supervised community reintegration to enhance the safetyof our communities.

We are trained professionals committed to a safe, open andrespectful organization. We are dedicated to public safety and willalways respect the rights and dignity of victims of crime. Offendersin our charge will be treated in a safe and humane manner, and willbe expected to enhance their ability to reform every day.

### **Table of Contents**

#### **List of Tables**

Irends	
Notes	
Total Offender Population Based on Monthly Averages - July 2018 to July 2020	5
Fotal Admissions - July 2018 to July 2020	5
Institutions	
Institution Address List	7
Number of Offenders in Institutions	
Demographic Information for Offenders in Institutions	
Length of Time from Admission for Offenders in Institutions	
Offense Classifications of Offenders in Institutions	
Crime Classifications by Class/Sex/Ethnicity	
Offense Level	
Juense Level	19
Community Residential Centers (CRC's) and Electronic Monitoring (EM)	
Facility Address List	
Number of Offenders in Community Residential Centers	22
Number of Offenders on Electronic Monitoring	
Demographic Information for Offenders in CRC's and EM	24
Age Group	25
Length of Time from Admission for Offenders in CRC's and EM	26
Offense Classifications of Offenders in CRC's and EM	27
Crime Classifications by Class/Sex/Ethnicity	28
Offense Level	29
Probation and Parole	
Notes	30
Supervising Authority for Probationers/Parolees	31
Demographic Information for Probationers/Parolees	31
Pretrial Community Supervision	
Supervision Status	33
Supervision By Office	33
Demographic Information	
Recidivism	
Notes	35
General Recidivism.	
By Race	
By Offense Class	
By Exit Offense Class By Return Offense Class	38

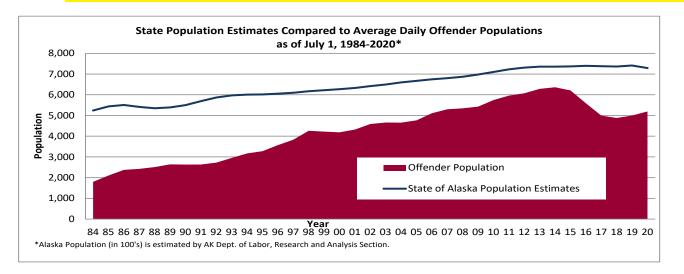
#### Admissions

#### **Notes:**

Count and admissions data include information about all offenders under the jurisdiction of the State of Alaska who are entered into the Alaska Corrections Offender Management System (ACOMS).

Count information consists of monthly averages and daily counts. Incarcerated offenders not entered into the ACOMS database when a count was tallied were not included.

Admissions data includes all criminal admits for all offenders but does not include any transfers from on facility to another.

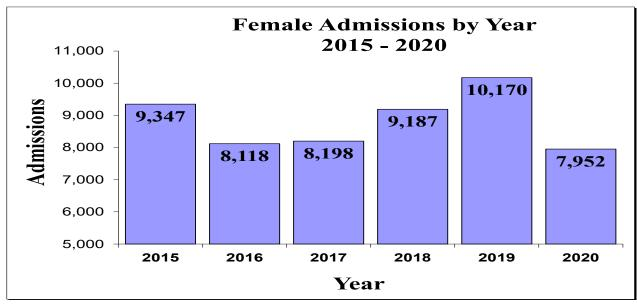


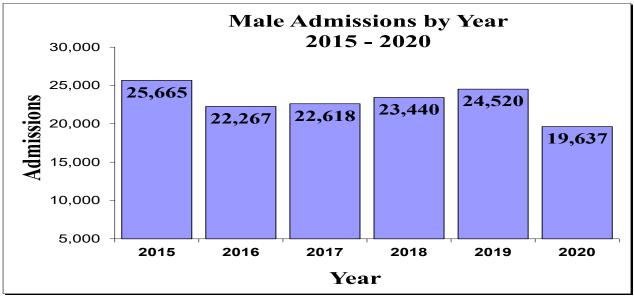
Total Offender Population Based on Daily Averages - January 2018 to December 2020 Includes all Offenders in all Facilities (In-State CC's, Out-of-State CC's, EM, HC, and CRC's)

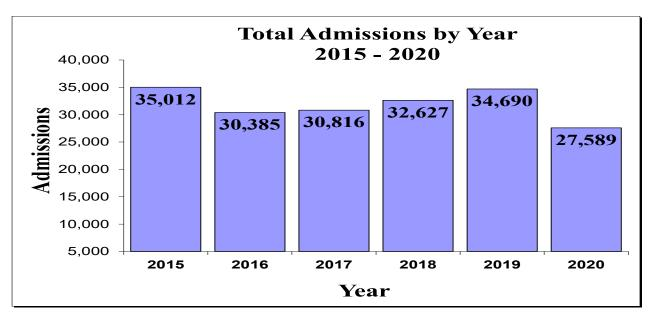
		2018			2019			2020		
Month	Female	Male	Total	Female	Male	Total	Female	Male	Total	
I A NIII A DAY	450	4.257	4.000	45.4	4.401	4.055	5.44	4.620	5 100	
JANUARY	452	4,357	4,809	474	4,481	4,955	544	4,638	5,182	
FEBRUARY	467	4,355	4,822	492	4,465	4,957	543	4,691	5,234	
MARCH	449	4,314	4,763	494	4,446	4,940	551	4,667	5,218	
APRIL	465	4,315	4,780	460	4,422	4,882	455	4,291	4,746	
MAY	459	4,274	4,733	465	4,386	4,851	428	4,190	4,618	
JUNE	465	4,332	4,797	497	4,392	4,889	460	4,236	4,696	
JULY	497	4,364	4,861	516	4,430	4,946	480	4,299	4,779	
AUGUST	522	4,403	4,925	535	4,472	5,007	511	4,388	4,899	
SEPTEMBER	501	4,396	4,897	571	4,572	5,143	514	4,506	5,020	
OCTOBER	481	4,381	4,862	560	4,567	5,127	518	4,571	5,089	
NOVEMBER	477	4,377	4,854	550	4,576	5,126	524	4,579	5,103	
DECEMBER	487	4,390	4,877	532	4,611	5,143	512	4,538	5,050	
DAILY AVG	477	4,355	4,832	512	4,485	4,997	503	4,466	4,970	

Total Admissions - January 2018 to December 2020 Includes all Offenders in all Facilities (In-State CC's, Out-of-State CC's, EM, HC, and CRC's)

		2018		2019				2020		
Month	Female	Male	Total	Female	Male	Total	Female	Male	Total	
JANUARY	742	1,957	2,699	770	2,005	2,775	789	1,880	2,669	
FEBRUARY	642	1,782	2,424	707	1,813	2,520	756	1,815	2,571	
MARCH	721	1,981	2,702	875	2,098	2,973	739	1,688	2,427	
APRIL	692	1,861	2,553	807	1,993	2,800	499	1,213	1,712	
MAY	801	2,007	2,808	959	2,160	3,119	585	1,531	2,116	
JUNE	833	1,999	2,832	917	2,109	3,026	649	1,587	2,236	
JULY	841	1,958	2,799	935	2,149	3,084	668	1,712	2,380	
AUGUST	823	2,036	2,859	960	2,189	3,149	711	1,766	2,477	
SEPTEMBER	717	1,906	2,623	854	2,026	2,880	676	1,760	2,436	
OCTOBER	799	2,114	2,913	821	2,037	2,858	676	1,656	2,332	
NOVEMBER	770	1,914	2,684	778	1,991	2,769	572	1,421	1,993	
DECEMBER	806	1,925	2,731	787	1,950	2,737	632	1,608	2,240	
TOTAL	9,187	23,440	32,627	10,186	24,557	34,743	7,952	19,637	27,589	





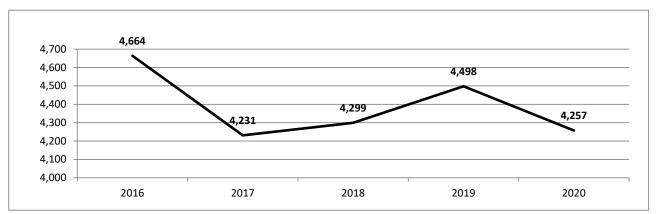


#### Institutions

#### **Institution Address List**

Institution Anchorage Correctional Complex	Address 1400 E 4th Avenue	<b>City</b> Anchorage	<b>Zip</b> 99501	Superintendent Brandon Jones	<b>Phone</b> 907-269-4100
Anvil Mountain Correctional Center	1810 Center Creek Road	Nome	99762	Sandra Martinson	907-443-2241
Fairbanks Correctional Center	1931 Eagan Avenue	Fairbanks	99701	Rob Jeffords	907-458-6700
Goose Creek Correctional Center	22301 W Alsop Road	Wasilla	99654	Earl Houser	907-864-8134
Hiland Mountain Correctional Center	9101 Hesterberg Road	Eagle River	99577	Gloria Johnson	907-694-9511
Ketchikan Correctional Center	1201 Schoenbar Road	Ketchikan	99901	Jessica Mathews	907-228-7350
Lemon Creek Correctional Center	2000 Lemon Creek Rd	Juneau	99801	Bob Cordle	907-465-6200
Mat-Su Pretrial Facility	339 E Dogwood Road	Palmer	99645	Sheri Olsen	907-745-0943
Palmer Correctional Center	PO Box 919	Palmer	99645	Jason Hamilton	907-745-5054
Pt. Mackenzie Correctional Farm	PO Box 877730	Wasilla	99687	Tomi Anderson	907-376-2976
Spring Creek Correctional Center	3600 Bette Cato	Seward	99664	Arnaldo Hernandez	907-224-8200
Wildwood Correctional Complex	10 Chugach Avenue	Kenai	99611	Shannon McCloud	907-260-7200
Yukon-Kuskowim Correctional Center	1000 Chief Eddie Hoffman Hwy	Bethel	99559	Demetrios Kargas (acting as of 1/3/2020)	907-543-5245

#### **Institution Population Trends**



Number of Offenders in Institutions July 1, 2016 - 2020

#### **In-State**

_	Females				Males					All Offenders					
Institutions	2016	2017	2018	2019	2020	2016	2017	2018	2019	2020	2016	2017	2018	2019	2020
ANCHORAGE CC	20	14	6	10	3	812	814	851	815	794	832	828	857	825	797
ANVIL MTN CC	14	9	20	8	11	99	107	115	128	125	113	116	135	136	136
FAIRBANKS CC	29	41	31	44	36	251	261	211	236	232	280	302	242	280	268
GOOSE CREEK CC	0	0	0	0	0	1,125	1,301	1,281	1,352	1,216	1,125	1,301	1,281	1,352	1,216
HILAND MTN CC	342	269	301	300	272	0	31	34	0	0	342	300	335	300	272
KETCHIKAN CC	10	4	5	8	10	39	49	43	41	47	49	53	48	49	57
LEMON CREEK CC	19	13	15	21	17	190	176	208	224	198	209	189	223	245	215
MATSU PRETRIAL	14	12	4	9	0	88	72	70	84	93	102	84	74	93	93
PALMER MEDIUM CC	0	0	0	0	0	306	0	0	0	0	306	0	0	0	0
PALMER MINIMUM CC	0	0	0	0	0	176	0	0	0	0	176	0	0	0	0
PT. MACKENZIE CF	0	0	0	0	0	49	84	108	103	59	49	84	108	103	59
SPRING CREEK CC	0	0	0	0	0	518	398	419	475	517	518	398	419	475	517
WILDWOOD CC	0	0	0	0	0	275	322	321	310	307	275	322	321	310	307
WILDWOOD PRETRIAL	38	26	15	22	24	68	61	71	93	82	106	87	86	115	106
YUKON-KUSKOKWIM CC	12	7	6	8	11	158	145	159	191	186	170	152	153	199	197
TOTAL	498	395	403	430	384	4,154	3,821	3,891	4,052	3,856	4,652	4,216	4,282	4,482	4,240

#### **Out-of-State**

	Females				Males				All Offenders						
Institutions	2016	2017	2018	2019	2020	2016	2017	2018	2019	2020	2016	2017	2018	2019	2020
CALIFORNIA	0	0	0	0	0	0	0	0	0	1	0	0	0	0	1
COLORADO STATE PRISON	1	1	1	1	1	3	3	3	3	2	4	4	4	4	3
FEDERAL BUREAU PRISONS	0	0	0	0	0	8	8	12	9	9	8	8	12	9	9
INDIANA STATE PRISON	0	0	0	0	0	0	0	0	0	1	0	0	0	0	1
NORTH DAKOTA	0	0	0	0	0	0	1	0	0	0	0	1	0	0	0
WASHINGTON STATE	0	1	0	0	0	0	1	1	3	3	0	2	1	3	3
TOTAL	1	2	1	1	1	12	11	13	16	16	12	15	17	16	17

	Females			Males				All Offenders							
	2016   2017   2018   2019   2020			2016   2017   2018   2019   2020			2020	2016	2017	2018	2019	2020			
TOTAL ALL INSTITUTIONS	499	397	404	431	385	4,166	3,832	3,904	4,068	3,872	4,664	4,231	4,299	4,498	4,257

### Counts and Percents of Offenders in Institutions by Location and Offender Sex: July 1, 2020

#### **In-State Institutions**

In-State Institutions	Sex	Count	Percent of Institution	Percent of All In-State Institutions	Percent of All Institutions
ANCHORAGE CC	Female	3	0.38%	0.07%	0.07%
	Male	794	99.62%	18.73%	18.65%
	Total	797	100.00%	18.80%	18.72%
ANVIL MTN CC	Female	11	8.09%	0.26%	0.26%
	Male	125	91.91%	2.95%	2.94%
	Total	136	100.00%	3.21%	3.19%
FAIRBANKS CC	Female	36	13.43%	0.85%	0.85%
	Male	232	86.57%	5.47%	5.45%
	Total	268	100.00%	6.32%	6.30%
GOOSE CREEK CC	Female	0	0.00%	0.00%	0.00%
	Male	1216	100.00%	28.68%	28.56%
	Total	1,216	100.00%	28.68%	28.56%
HILAND MTN CC	Female	272	100.00%	6.42%	6.39%
	Male	0	0.00%	0.00%	0.00%
	Total	272	100.00%	6.42%	6.39%
KETCHIKAN CC	Female	10	17.54%	0.24%	0.23%
	Male	47	82.46%	1.11%	1.10%
	Total	57	100.00%	1.34%	1.33%
LEMON CREEK CC	Female	17	7.91%	0.40%	0.40%
	Male	198	92.09%	4.67%	4.65%
	Total	215	100.00%	5.07%	5.05%
MATSU PRETRIAL	Female	0	0.00%	0.00%	0.00%
	Male	93	100.00%	2.19%	2.18%
	Total	93	100.00%	2.19%	2.18%
PT. MACKENZIE CF	Female	0	0.00%	0.00%	0.00%
	Male	59	100.00%	1.39%	1.39%
	Total	59	100.00%	1.39%	1.39%
SPRING CREEK CC	Female	0	0.00%	0.00%	0.00%
	Male	517	100.00%	12.19%	12.14%
	Total	517	100.00%	12.19%	12.14%
WILDWOOD CC	Female	0	0.00%	0.00%	0.00%
	Male	307	100.00%	7.24%	7.21%
	Total	307	100.00%	7.24%	7.21%
WILDWOOD PRETRIAL	Female	24	22.64%	0.57%	0.56%
	Male	82	77.36%	1.93%	1.93%
	Total	106			2.49%
YUKON-KUSKOKWIM CC	Female	11	5.58%	0.26%	0.26%
	Male	186	94.42%	4.39%	4.37%
	Total	197	100.00%	4.65%	4.63%
TOTAL IN-STATE	Female	384	9.06%	9.06%	9.02%
	Male	3,856	90.94%	90.94%	90.58%
	Total	4,240	100.00%	100.00%	99.60%

#### Out-of-State Institutions (con't)

Out-of-State Institutions	Sex	Count	Percent of Institution	Percent of All Out-of- State Institutions	Percent of All Institutions
CALIFORNIA	Female	0	0.00%	0.00%	0.00%
	Male	1	100.00%	5.88%	0.02%
	Total	1	100.00%	5.88%	0.02%
COLORADO STATE PRISON	Female	1	33.33%	5.88%	0.02%
	Male	2	66.67%	11.76%	0.05%
	Total	3	100.00%	17.65%	0.07%
FEDERAL BUREAU PRISONS	Female	0	0.00%	0.00%	0.00%
	Male	9	100.00%	52.94%	0.21%
	Total	9	100.00%	52.94%	0.21%
INDIANA STATE PRISON	Female	0	0.00%	0.00%	0.00%
	Male	1	100.00%	5.88%	0.02%
	Total	1	100.00%	5.88%	0.02%
WASHINGTON STATE	Female	0	0.00%	0.00%	0.00%
	Male	3	100.00%	17.65%	0.07%
	Total	3	100.00%	17.65%	0.07%
TOTAL OUT-OF-STATE	Female	1	5.88%	5.88%	0.02%
	Male	16	94.12%	94.12%	0.38%
	Total	17	100.00%	100.00%	0.40%

**Total All Institutions** 

	Sex	Count	Percent
TOTAL ALL INSTITUTIONS	Female	385	9.04%
	Male	3,872	90.96%
	Total	4,257	100.00%



# Counts and Percentages of Offenders in Institutions by Race/Ethnicity: July 1, 2020

Race/Ethnicity	Female Count	Percent Females	Male Count	Percent Males	Total Count	Percent Total
ALASKA NATIVE	166	9.82%	1,524	90.18%	1,690	39.70%
ASIAN/PACIFIC ISLAND	22	9.82%	202	90.18%	224	5.26%
BLACK	24	5.48%	414	94.52%	438	10.29%
CAUCASIAN	159	9.09%	1,591	90.91%	1,750	41.11%
HISPANIC/LATINO	12	10.17%	106	89.83%	118	2.77%
OTHER/UNKNOWN	2	5.41%	35	94.59%	37	0.87%
TOTAL	385	9.04%	3,872	90.96%	4,257	100.00%

#### Counts and Percentages of Offenders in Institutions by Age Group: July 1, 2020

Age Group	Females	Percent of	Percent of	Males	Percent of the	Percent of Males	Total	Percent of Total
		Female	Females to All		Male Population	to All Offenders		Population
		Population	Offenders					
19 and under	6	1.56%	0.14%	49	1.27%	1.15%	55	1.29%
20-24	39	10.13%	0.92%	356	9.19%	8.36%	395	9.28%
25-29	73	18.96%	1.71%	578	14.93%	13.58%	651	15.29%
30-34	93	24.16%	2.18%	679	17.54%	15.95%	772	18.13%
35-39	61	15.84%	1.43%	608	15.70%	14.28%	669	15.72%
40-44	38	9.87%	0.89%	437	11.29%	10.27%	475	11.16%
45-49	30	7.79%	0.70%	342	8.83%	8.03%	372	8.74%
50-54	21	5.45%	0.49%	288	7.44%	6.77%	309	7.26%
55-59	15	3.90%	0.35%	245	6.33%	5.76%	260	6.11%
60-64	6	1.56%	0.14%	152	3.93%	3.57%	158	3.71%
65 and over	3	0.78%	0.07%	138	3.56%	3.24%	141	3.31%
TOTAL	385	100.00%	9.04%	3,872	100.00%	90.96%	4,257	100.00%

### Counts and Percentages of Offenders in Institutions by Length of Time From Admission: July 1, 2020

Months In	Females	Percent of All	Males	Percent of All	Total	Percent of Total
		Females		Males		Population
6 MONTHS OR LESS	287	74.55%	1,682	43.44%	1,969	46.25%
7 MONTHS - 12 MONTHS	31	8.05%	489	12.63%	520	12.22%
13 MONTHS - 24 MONTHS	28	7.27%	503	12.99%	531	12.47%
25 MONTHS - 36 MONTHS	6	1.56%	259	6.69%	265	6.23%
37 MONTHS OR MORE	33	8.57%	939	24.25%	972	22.83%
TOTAL	385	100.00%	3,872	100.00%	4,257	100.00%

### Counts of Offenses for Offenders in Institutions by Class, Description, and Offender Sex: July 1, 2020

ALCOHOL  ALCOHOL - MINOR POSSESS/CONSUME-HABITU DUI  FELONY DWI - 2+ PRIORS W/IN 5 YRS  FELONY REFUSAL OF CHEM TEST- 2+ PRIORS FURNISH ALCOHOL TO MINOR MINOR CONSUMING/POSSESSING ALCOHOL PROHIBITION OF IMPORTATION AFTER ELECTIO REFUSE TO SUBMIT TO CHEMICAL TEST SELL ALCOHOL W/O LICENSE SEND/BRING ALCOHOL TO DRY AREA - LG AMT SEX OFF FURN ALCO PERS<21 LOCAL OPTION TOTAL  DRUGS  ATTEMPTED DRUGS 2 ATTEMPTED DRUGS 3 ATTEMPTED DRUGS 4 MISCONDUCT- CONTROLLED SUBSTANCE 1 MISCONDUCT- CONTROLLED SUBSTANCE 2 MISCONDUCT- CONTROLLED SUBSTANCE 3 MISCONDUCT- CONTROLLED SUBSTANCE 3 MISCONDUCT- CONTROLLED SUBSTANCE 5 MISCONDUCT- CONTROLLED SUBSTANCE 6 TOTAL  FEDERAL INMATE  FEDERAL INMATE  FEDERAL INMATE  FEDERAL INMATE  TOTAL  MOTOR VEHICLE  ATTEMPTED FEIL TITLE/REGIST CMV-DRIVE WITH INVALID LICENSE DRIVE W/ LICENSE CANC/SUSP/REVOKED/LIM FAIL TO STOP AT DIRECTION OF OFFICER 1 FAIL TO STOP AT DIRECTION OF OFFICER 2 LEAVE SCENE OF ACCIDENT RECKLESS DRIVING REMOVE/FALSIFY VEH ID NUMBER TAMPERING WITH VEHICLE TOTAL  PERSON  ASSAULT 1 ASSAULT 2 ASSAULT 1 ASSAULT 2 ASSAULT 3 ASSAULT 4 ATTEMPTED ASSAULT 1 ATTEMPTED ASSAULT 2 ATTEMPTED ASSAULT 3 ATTEMPTED BNDGR WELFARE MINOR ATTEMPTED MURDER 2	Female	Male	Total
FELONY DWI - 2+ PRIORS W/IN 5 YRS FELONY REFUSAL OF CHEM TEST- 2+ PRIORS FURNISH ALCOHOL TO MINOR MINOR CONSUMING/POSSESSING ALCOHOL PROHIBITION OF IMPORTATION AFTER ELECTIO REFUSE TO SUBMIT TO CHEMICAL TEST SELL ALCOHOL W/O LICENSE SEND/BRING ALCOHOL TO DRY AREA - LG AMT SEX OFF FURN ALCO PERS-21 LOCAL OPTION TOTAL  DRUGS ATTEMPTED DRUGS 2 ATTEMPTED DRUGS 3 ATTEMPTED DRUGS 4 MISCONDUCT- CONTROLLED SUBSTANCE 1 MISCONDUCT- CONTROLLED SUBSTANCE 2 MISCONDUCT- CONTROLLED SUBSTANCE 3 MISCONDUCT- CONTROLLED SUBSTANCE 4 MISCONDUCT- CONTROLLED SUBSTANCE 5 MISCONDUCT- CONTROLLED SUBSTANCE 6 TOTAL  FEDERAL INMATE FEDERAL INMATE FEDERAL INMATE TOTAL  MOTOR VEHICLE ATTEMPTED FAIL TO STOP AT DIRECTION OF OF ATTEMPTED FEL TITLE/REGIST CMV-DRIVE WITH INVALID LICENSE DRIVE W/ LICENSE CANC/SUSP/REVOKED/LIM FAIL TO STOP AT DIRECTION OF OFFICER 1 FAIL TO STOP AT DIRECTION OF OFFICER 2 LEAVE SCENE OF ACCIDENT RECKLESS DRIVING REMOVE/FALSIFY VEH ID NUMBER TAMPERING WITH VEHICLE TOTAL  PERSON ASSAULT 1 ASSAULT 1 ASSAULT 2 ASSAULT 3 ASSAULT 4 ATTEMPTED ASSAULT 1 ATTEMPTED ASSAULT 2 ATTEMPTED ASSAULT 2 ATTEMPTED ASSAULT 3 ATTEMPTED BORG WELFARE MINOR ATTEMPTED KIDNAPPING	AL 1	. 1	2
FELONY REFUSAL OF CHEM TEST- 2+ PRIORS FURNISH ALCOHOL TO MINOR MINOR CONSUMING/POSSESSING ALCOHOL PROHIBITION OF IMPORTATION AFTER ELECTIO REFUSE TO SUBMIT TO CHEMICAL TEST SELL ALCOHOL W/O LICENSE SEND/BRING ALCOHOL TO DRY AREA - LG AMT SEX OFF FURN ALCO PERS<21 LOCAL OPTION TOTAL  DRUGS ATTEMPTED DRUGS 2 ATTEMPTED DRUGS 3 ATTEMPTED DRUGS 4 MISCONDUCT- CONTROLLED SUBSTANCE 1 MISCONDUCT- CONTROLLED SUBSTANCE 2 MISCONDUCT- CONTROLLED SUBSTANCE 3 MISCONDUCT- CONTROLLED SUBSTANCE 4 MISCONDUCT- CONTROLLED SUBSTANCE 5 MISCONDUCT- CONTROLLED SUBSTANCE 6 TOTAL  FEDERAL INMATE FEDERAL INMATE FOTAL  MOTOR VEHICLE ATTEMPTED FEL TITLE/REGIST CMV-DRIVE WITH INVALID LICENSE DRIVE W/ LICENSE CANC/SUSP/REVOKED/LIM FAIL TO STOP AT DIRECTION OF OFFICER 1 FAIL TO STOP AT DIRECTION OF OFFICER 2 LEAVE SCENE OF ACCIDENT RECKLESS DRIVING REMOVE/FALSIFY VEH ID NUMBER TAMPERING WITH VEHICLE TOTAL  PERSON ASSAULT 1 ASSAULT 2 ASSAULT 3 ASSAULT 3 ASSAULT 4 ATTEMPTED ASSAULT 1 ATTEMPTED ASSAULT 2 ATTEMPTED ASSAULT 3 ATTEMPTED SASAULT 3 ATTEMPTED RIDGR WELFARE MINOR ATTEMPTED KIDNAPPING	17	94	111
FURNISH ALCOHOL TO MINOR MINOR CONSUMING/POSSESSING ALCOHOL PROHIBITION OF IMPORTATION AFTER ELECTIO REFUSE TO SUBMIT TO CHEMICAL TEST SELL ALCOHOL W/O LICENSE SEND/BRING ALCOHOL TO DRY AREA - LG AMT SEX OFF FURN ALCO PERS<21 LOCAL OPTION TOTAL  DRUGS  ATTEMPTED DRUGS 2 ATTEMPTED DRUGS 3 ATTEMPTED DRUGS 3 ATTEMPTED DRUGS 4 MISCONDUCT- CONTROLLED SUBSTANCE 1 MISCONDUCT- CONTROLLED SUBSTANCE 2 MISCONDUCT- CONTROLLED SUBSTANCE 3 MISCONDUCT- CONTROLLED SUBSTANCE 4 MISCONDUCT- CONTROLLED SUBSTANCE 5 MISCONDUCT- CONTROLLED SUBSTANCE 6 TOTAL  FEDERAL INMATE FEDERAL INMATE TOTAL  MOTOR VEHICLE  ATTEMPTED FAIL TO STOP AT DIRECTION OF OF ATTEMPTED FEL TITLE/REGIST CMV-DRIVE WITH INVALID LICENSE DRIVE W/ LICENSE CANC/SUSP/REVOKED/LIM FAIL TO STOP AT DIRECTION OF OFFICER 1 FAIL TO STOP AT DIRECTION OF OFFICER 1 FAIL TO STOP AT DIRECTION OF OFFICER 2 LEAVE SCENE OF ACCIDENT RECKLESS DRIVING REMOVE/FALSIFY VEH ID NUMBER TAMPERING WITH VEHICLE TOTAL  PERSON  ASSAULT 1 ASSAULT 1 ASSAULT 1 ASSAULT 2 ASSAULT 3 ASSAULT 4 ATTEMPTED ASSAULT 1 ATTEMPTED ASSAULT 1 ATTEMPTED ASSAULT 1 ATTEMPTED ASSAULT 1 ATTEMPTED ASSAULT 2 ATTEMPTED ASSAULT 3 ATTEMPTED BOOR WELFARE MINOR ATTEMPTED KIDNAPPING	Ţ.	47	52
MINOR CONSUMING/POSSESSING ALCOHOL PROHIBITION OF IMPORTATION AFTER ELECTIO REFUSE TO SUBMIT TO CHEMICAL TEST SELL ALCOHOL W/O LICENSE SEND/BRING ALCOHOL TO DRY AREA - LG AMT SEX OFF FURN ALCO PERS<21 LOCAL OPTION TOTAL  DRUGS  ATTEMPTED DRUGS 2 ATTEMPTED DRUGS 3 ATTEMPTED DRUGS 4 MISCONDUCT- CONTROLLED SUBSTANCE 1 MISCONDUCT- CONTROLLED SUBSTANCE 2 MISCONDUCT- CONTROLLED SUBSTANCE 3 MISCONDUCT- CONTROLLED SUBSTANCE 4 MISCONDUCT- CONTROLLED SUBSTANCE 5 MISCONDUCT- CONTROLLED SUBSTANCE 6 TOTAL  FEDERAL INMATE  FEDERAL INMATE  FEDERAL INMATE  TOTAL  MOTOR VEHICLE  ATTEMPTED FAIL TO STOP AT DIRECTION OF OF ATTEMPTED FEL TITLE/REGIST CMV-DRIVE WITH INVALID LICENSE DRIVE W/ LICENSE CANC/SUSP/REVOKED/LIM FAIL TO STOP AT DIRECTION OF OFFICER 1 FAIL TO STOP AT DIRECTION OF OFFICER 1 FAIL TO STOP AT DIRECTION OF OFFICER 2 LEAVE SCENE OF ACCIDENT RECKLESS DRIVING REMOVE/FALSIFY VEH ID NUMBER TAMPERING WITH VEHICLE TOTAL  PERSON  ASSAULT 1 ASSAULT 1 ASSAULT 2 ASSAULT 3 ASSAULT 4 ATTEMPTED ASSAULT 1 ATTEMPTED ASSAULT 1 ATTEMPTED ASSAULT 2 ATTEMPTED ASSAULT 3 ATTEMPTED BNDGR WELFARE MINOR ATTEMPTED ENDGR WELFARE MINOR	(	1	1
PROHIBITION OF IMPORTATION AFTER ELECTIO REFUSE TO SUBMIT TO CHEMICAL TEST SELL ALCOHOL W/O LICENSE SEND/BRING ALCOHOL TO DRY AREA - LG AMT SEX OFF FURN ALCO PERS<21 LOCAL OPTION TOTAL  DRUGS  ATTEMPTED DRUGS 2 ATTEMPTED DRUGS 3 ATTEMPTED DRUGS 4 MISCONDUCT- CONTROLLED SUBSTANCE 1 MISCONDUCT- CONTROLLED SUBSTANCE 2 MISCONDUCT- CONTROLLED SUBSTANCE 3 MISCONDUCT- CONTROLLED SUBSTANCE 3 MISCONDUCT- CONTROLLED SUBSTANCE 4 MISCONDUCT- CONTROLLED SUBSTANCE 6 TOTAL  FEDERAL INMATE  FEDERAL INMATE  FEDERAL INMATE  TOTAL  MOTOR VEHICLE  ATTEMPTED FAIL TO STOP AT DIRECTION OF OF ATTEMPTED FEL TITLE/REGIST CMV-DRIVE W/ LICENSE CANC/SUSP/REVOKED/LIM FAIL TO STOP AT DIRECTION OF OFFICER 1 FAIL TO STOP AT DIRECTION OF OFFICER 1 FAIL TO STOP AT DIRECTION OF OFFICER 2 LEAVE SCENE OF ACCIDENT RECKLESS DRIVING REMOVE/FALSIFY VEH ID NUMBER TAMPERING WITH VEHICLE TOTAL  PERSON  ASSAULT 1 ASSAULT 1 ASSAULT 2 ASSAULT 3 ASSAULT 4 ATTEMPTED ASSAULT 1 ATTEMPTED ASSAULT 1 ATTEMPTED ASSAULT 2 ATTEMPTED ASSAULT 3 ATTEMPTED ENDGR WELFARE MINOR ATTEMPTED ENDGR WELFARE MINOR	1	. 1	2
REFUSE TO SUBMIT TO CHEMICAL TEST SELL ALCOHOL W/O LICENSE SEND/BRING ALCOHOL TO DRY AREA - LG AMT SEX OFF FURN ALCO PERS<21 LOCAL OPTION TOTAL  DRUGS  ATTEMPTED DRUGS 2 ATTEMPTED DRUGS 3 ATTEMPTED DRUGS 4 MISCONDUCT- CONTROLLED SUBSTANCE 1 MISCONDUCT- CONTROLLED SUBSTANCE 2 MISCONDUCT- CONTROLLED SUBSTANCE 3 MISCONDUCT- CONTROLLED SUBSTANCE 4 MISCONDUCT- CONTROLLED SUBSTANCE 6 TOTAL  FEDERAL INMATE FEDERAL INMATE TOTAL  MOTOR VEHICLE  ATTEMPTED FAIL TO STOP AT DIRECTION OF OF ATTEMPTED FEL TITLE/REGIST CMV-DRIVE WITH INVALID LICENSE DRIVE W/ LICENSE CANC/SUSP/REVOKED/LIM FAIL TO STOP AT DIRECTION OF OFFICER 1 FAIL TO STOP AT DIRECTION OF OFFICER 1 FAIL TO STOP AT DIRECTION OF OFFICER 2 LEAVE SCENE OF ACCIDENT RECKLESS DRIVING REMOVE/FALSIFY VEH ID NUMBER TAMPERING WITH VEHICLE TOTAL  PERSON  ASSAULT 1 ASSAULT 1 ASSAULT 2 ASSAULT 3 ASSAULT 4 ATTEMPTED ASSAULT 1 ATTEMPTED ASSAULT 1 ATTEMPTED ASSAULT 2 ATTEMPTED ASSAULT 3 ATTEMPTED ASSAULT 3 ATTEMPTED ENDGR WELFARE MINOR ATTEMPTED ENDGR WELFARE MINOR	(	1	1
SELL ALCOHOL W/O LICENSE SEND/BRING ALCOHOL TO DRY AREA - LG AMT SEX OFF FURN ALCO PERS<21 LOCAL OPTION TOTAL  DRUGS  ATTEMPTED DRUGS 2 ATTEMPTED DRUGS 3 ATTEMPTED DRUGS 4 MISCONDUCT- CONTROLLED SUBSTANCE 1 MISCONDUCT- CONTROLLED SUBSTANCE 2 MISCONDUCT- CONTROLLED SUBSTANCE 3 MISCONDUCT- CONTROLLED SUBSTANCE 3 MISCONDUCT- CONTROLLED SUBSTANCE 4 MISCONDUCT- CONTROLLED SUBSTANCE 6 TOTAL  FEDERAL INMATE  FEDERAL INMATE  FEDERAL INMATE  TOTAL  MOTOR VEHICLE  ATTEMPTED FAIL TO STOP AT DIRECTION OF OF ATTEMPTED FEL TITLE/REGIST CMV-DRIVE WITH INVALID LICENSE DRIVE W/ LICENSE CANC/SUSP/REVOKED/LIM FAIL TO STOP AT DIRECTION OF OFFICER 1 FAIL TO STOP AT DIRECTION OF OFFICER 2 LEAVE SCENE OF ACCIDENT RECKLESS DRIVING REMOVE/FALSIFY VEH ID NUMBER TAMPERING WITH VEHICLE TOTAL  PERSON  ASSAULT 1 ASSAULT 1 ASSAULT 1 ASSAULT 2 ASSAULT 3 ASSAULT 4 ATTEMPTED ASSAULT 1 ATTEMPTED ASSAULT 1 ATTEMPTED ASSAULT 2 ATTEMPTED ASSAULT 3 ATTEMPTED SUDDER WELFARE MINOR ATTEMPTED KIDNAPPING	N (	1	1
SEND/BRING ALCOHOL TO DRY AREA - LG AMT SEX OFF FURN ALCO PERS<21 LOCAL OPTION TOTAL  DRUGS  ATTEMPTED DRUGS 2 ATTEMPTED DRUGS 3 ATTEMPTED DRUGS 4 MISCONDUCT- CONTROLLED SUBSTANCE 1 MISCONDUCT- CONTROLLED SUBSTANCE 2 MISCONDUCT- CONTROLLED SUBSTANCE 3 MISCONDUCT- CONTROLLED SUBSTANCE 3 MISCONDUCT- CONTROLLED SUBSTANCE 4 MISCONDUCT- CONTROLLED SUBSTANCE 6 TOTAL  FEDERAL INMATE  FEDERAL INMATE  FEDERAL INMATE  FEDERAL INMATE  TOTAL  MOTOR VEHICLE  ATTEMPTED FAIL TO STOP AT DIRECTION OF OF ATTEMPTED FEL TITLE/REGIST CMV-DRIVE WITH INVALID LICENSE DRIVE W/ LICENSE CANC/SUSP/REVOKED/LIM FAIL TO STOP AT DIRECTION OF OFFICER 1 FAIL TO STOP AT DIRECTION OF OFFICER 2 LEAVE SCENE OF ACCIDENT RECKLESS DRIVING REMOVE/FALSIFY VEH ID NUMBER TAMPERING WITH VEHICLE TOTAL  PERSON  ASSAULT 1 ASSAULT 1 ASSAULT 1 ASSAULT 2 ASSAULT 3 ASSAULT 4 ATTEMPTED ASSAULT 1 ATTEMPTED ASSAULT 1 ATTEMPTED ASSAULT 2 ATTEMPTED ASSAULT 3 ATTEMPTED ASSAULT 3 ATTEMPTED SUDDER WELFARE MINOR ATTEMPTED KIDNAPPING	(	5	5
DRUGS  ATTEMPTED DRUGS 2  ATTEMPTED DRUGS 3  ATTEMPTED DRUGS 3  ATTEMPTED DRUGS 4  MISCONDUCT- CONTROLLED SUBSTANCE 1  MISCONDUCT- CONTROLLED SUBSTANCE 2  MISCONDUCT- CONTROLLED SUBSTANCE 3  MISCONDUCT- CONTROLLED SUBSTANCE 4  MISCONDUCT- CONTROLLED SUBSTANCE 4  MISCONDUCT- CONTROLLED SUBSTANCE 5  MISCONDUCT- CONTROLLED SUBSTANCE 6  TOTAL  FEDERAL INMATE  FEDERAL INMATE  TOTAL  MOTOR VEHICLE  ATTEMPTED FAIL TO STOP AT DIRECTION OF OF ATTEMPTED FEL TITLE/REGIST  CMV-DRIVE WITH INVALID LICENSE  DRIVE W/ LICENSE CANC/SUSP/REVOKED/LIM FAIL TO STOP AT DIRECTION OF OFFICER 1  FAIL TO STOP AT DIRECTION OF OFFICER 1  FAIL TO STOP AT DIRECTION OF OFFICER 2  LEAVE SCENE OF ACCIDENT  RECKLESS DRIVING  REMOVE/FALSIFY VEH ID NUMBER  TAMPERING WITH VEHICLE  TOTAL  PERSON  ASSAULT 1  ASSAULT 1  ASSAULT 2  ASSAULT 3  ASSAULT 4  ATTEMPTED ASSAULT 1  ATTEMPTED ASSAULT 2  ATTEMPTED ASSAULT 3  ATTEMPTED ASSAULT 3  ATTEMPTED ASSAULT 3  ATTEMPTED ENDER WELFARE MINOR  ATTEMPTED KIDNAPPING	(	1	1
TOTAL  DRUGS  ATTEMPTED DRUGS 2  ATTEMPTED DRUGS 3  ATTEMPTED DRUGS 4  MISCONDUCT- CONTROLLED SUBSTANCE 1  MISCONDUCT- CONTROLLED SUBSTANCE 2  MISCONDUCT- CONTROLLED SUBSTANCE 3  MISCONDUCT- CONTROLLED SUBSTANCE 4  MISCONDUCT- CONTROLLED SUBSTANCE 5  MISCONDUCT- CONTROLLED SUBSTANCE 6  TOTAL  FEDERAL INMATE  FEDERAL INMATE  TOTAL  MOTOR VEHICLE  ATTEMPTED FAIL TO STOP AT DIRECTION OF OF ATTEMPTED FEL TITLE/REGIST  CMV-DRIVE WITH INVALID LICENSE  DRIVE W/ LICENSE CANC/SUSP/REVOKED/LIM  FAIL TO STOP AT DIRECTION OF OFFICER 1  FAIL TO STOP AT DIRECTION OF OFFICER 2  LEAVE SCENE OF ACCIDENT  RECKLESS DRIVING  REMOVE/FALSIFY VEH ID NUMBER  TAMPERING WITH VEHICLE  TOTAL  PERSON  ASSAULT 1  ASSAULT 1  ASSAULT 2  ASSAULT 3  ASSAULT 4  ATTEMPTED ASSAULT 1  ATTEMPTED ASSAULT 2  ATTEMPTED ASSAULT 3  ATTEMPTED ASSAULT 3  ATTEMPTED ENDGR WELFARE MINOR  ATTEMPTED KIDNAPPING	(	=	1
DRUGS  ATTEMPTED DRUGS 2  ATTEMPTED DRUGS 3  ATTEMPTED DRUGS 4  MISCONDUCT- CONTROLLED SUBSTANCE 1  MISCONDUCT- CONTROLLED SUBSTANCE 2  MISCONDUCT- CONTROLLED SUBSTANCE 3  MISCONDUCT- CONTROLLED SUBSTANCE 4  MISCONDUCT- CONTROLLED SUBSTANCE 5  MISCONDUCT- CONTROLLED SUBSTANCE 6  TOTAL  FEDERAL INMATE  FEDERAL INMATE  FEDERAL INMATE  TOTAL  MOTOR VEHICLE  ATTEMPTED FAIL TO STOP AT DIRECTION OF OF ATTEMPTED FEL TITLE/REGIST  CMV-DRIVE WITH INVALID LICENSE  DRIVE W/ LICENSE CANC/SUSP/REVOKED/LIM  FAIL TO STOP AT DIRECTION OF OFFICER 1  FAIL TO STOP AT DIRECTION OF OFFICER 2  LEAVE SCENE OF ACCIDENT  RECKLESS DRIVING  REMOVE/FALSIFY VEH ID NUMBER  TAMPERING WITH VEHICLE  TOTAL  PERSON  ASSAULT 1  ASSAULT 1  ASSAULT 2  ASSAULT 3  ASSAULT 4  ATTEMPTED ASSAULT 1  ATTEMPTED ASSAULT 1  ATTEMPTED ASSAULT 2  ATTEMPTED SEAULT 3  ATTEMPTED ENDGR WELFARE MINOR  ATTEMPTED KIDNAPPING	(		_
ATTEMPTED DRUGS 3 ATTEMPTED DRUGS 4 MISCONDUCT- CONTROLLED SUBSTANCE 1 MISCONDUCT- CONTROLLED SUBSTANCE 2 MISCONDUCT- CONTROLLED SUBSTANCE 3 MISCONDUCT- CONTROLLED SUBSTANCE 4 MISCONDUCT- CONTROLLED SUBSTANCE 5 MISCONDUCT- CONTROLLED SUBSTANCE 6 TOTAL  FEDERAL INMATE FEDERAL INMATE TOTAL  MOTOR VEHICLE ATTEMPTED FAIL TO STOP AT DIRECTION OF OF ATTEMPTED FEL TITLE/REGIST CMV-DRIVE WITH INVALID LICENSE DRIVE W/ LICENSE CANC/SUSP/REVOKED/LIM FAIL TO STOP AT DIRECTION OF OFFICER 1 FAIL TO STOP AT DIRECTION OF OFFICER 2 LEAVE SCENE OF ACCIDENT RECKLESS DRIVING REMOVE/FALSIFY VEH ID NUMBER TAMPERING WITH VEHICLE TOTAL  PERSON ASSAULT 1 ASSAULT 2 ASSAULT 3 ASSAULT 4 ATTEMPTED ASSAULT 1 ATTEMPTED ASSAULT 1 ATTEMPTED ASSAULT 2 ATTEMPTED ASSAULT 3 ATTEMPTED ENDGR WELFARE MINOR ATTEMPTED KIDNAPPING	24	154	178
ATTEMPTED DRUGS 4  MISCONDUCT- CONTROLLED SUBSTANCE 1  MISCONDUCT- CONTROLLED SUBSTANCE 2  MISCONDUCT- CONTROLLED SUBSTANCE 3  MISCONDUCT- CONTROLLED SUBSTANCE 4  MISCONDUCT- CONTROLLED SUBSTANCE 5  MISCONDUCT- CONTROLLED SUBSTANCE 6  TOTAL  FEDERAL INMATE  FEDERAL INMATE  FEDERAL INMATE  TOTAL  MOTOR VEHICLE  ATTEMPTED FAIL TO STOP AT DIRECTION OF OF ATTEMPTED FEL TITLE/REGIST  CMV-DRIVE WITH INVALID LICENSE  DRIVE W/ LICENSE CANC/SUSP/REVOKED/LIM  FAIL TO STOP AT DIRECTION OF OFFICER 1  FAIL TO STOP AT DIRECTION OF OFFICER 2  LEAVE SCENE OF ACCIDENT  RECKLESS DRIVING  REMOVE/FALSIFY VEH ID NUMBER  TAMPERING WITH VEHICLE  TOTAL  PERSON  ASSAULT 1  ASSAULT 2  ASSAULT 3  ASSAULT 4  ATTEMPTED ASSAULT 1  ATTEMPTED ASSAULT 1  ATTEMPTED ASSAULT 3  ATTEMPTED BNDGR WELFARE MINOR  ATTEMPTED ENDGR WELFARE MINOR  ATTEMPTED KIDNAPPING	3	6	g
MISCONDUCT- CONTROLLED SUBSTANCE 1 MISCONDUCT- CONTROLLED SUBSTANCE 2 MISCONDUCT- CONTROLLED SUBSTANCE 3 MISCONDUCT- CONTROLLED SUBSTANCE 4 MISCONDUCT- CONTROLLED SUBSTANCE 5 MISCONDUCT- CONTROLLED SUBSTANCE 6 TOTAL  FEDERAL INMATE  FEDERAL INMATE  FEDERAL INMATE  TOTAL  MOTOR VEHICLE  ATTEMPTED FAIL TO STOP AT DIRECTION OF OF ATTEMPTED FEL TITLE/REGIST CMV-DRIVE WITH INVALID LICENSE DRIVE W/ LICENSE CANC/SUSP/REVOKED/LIM FAIL TO STOP AT DIRECTION OF OFFICER 1 FAIL TO STOP AT DIRECTION OF OFFICER 2 LEAVE SCENE OF ACCIDENT RECKLESS DRIVING REMOVE/FALSIFY VEH ID NUMBER TAMPERING WITH VEHICLE TOTAL  PERSON  ASSAULT 1 ASSAULT 2 ASSAULT 3 ASSAULT 4 ATTEMPTED ASSAULT 1 ATTEMPTED ASSAULT 1 ATTEMPTED ASSAULT 2 ATTEMPTED ASSAULT 3 ATTEMPTED ENDGR WELFARE MINOR ATTEMPTED KIDNAPPING	1	. 2	3
MISCONDUCT- CONTROLLED SUBSTANCE 2 MISCONDUCT- CONTROLLED SUBSTANCE 3 MISCONDUCT- CONTROLLED SUBSTANCE 4 MISCONDUCT- CONTROLLED SUBSTANCE 5 MISCONDUCT- CONTROLLED SUBSTANCE 6 TOTAL  FEDERAL INMATE  FEDERAL INMATE  TOTAL  MOTOR VEHICLE  ATTEMPTED FAIL TO STOP AT DIRECTION OF OF ATTEMPTED FEL TITLE/REGIST CMV-DRIVE WITH INVALID LICENSE DRIVE W/ LICENSE CANC/SUSP/REVOKED/LIM FAIL TO STOP AT DIRECTION OF OFFICER 1 FAIL TO STOP AT DIRECTION OF OFFICER 2 LEAVE SCENE OF ACCIDENT RECKLESS DRIVING REMOVE/FALSIFY VEH ID NUMBER TAMPERING WITH VEHICLE TOTAL  PERSON  ASSAULT 1 ASSAULT 2 ASSAULT 3 ASSAULT 4 ATTEMPTED ASSAULT 1 ATTEMPTED ASSAULT 1 ATTEMPTED ASSAULT 3 ATTEMPTED ENDGR WELFARE MINOR ATTEMPTED KIDNAPPING	2		
MISCONDUCT- CONTROLLED SUBSTANCE 3 MISCONDUCT- CONTROLLED SUBSTANCE 4 MISCONDUCT- CONTROLLED SUBSTANCE 5 MISCONDUCT- CONTROLLED SUBSTANCE 6 TOTAL  FEDERAL INMATE FEDERAL INMATE TOTAL  MOTOR VEHICLE  ATTEMPTED FAIL TO STOP AT DIRECTION OF OF ATTEMPTED FEL TITLE/REGIST CMV-DRIVE WITH INVALID LICENSE DRIVE W/ LICENSE CANC/SUSP/REVOKED/LIM FAIL TO STOP AT DIRECTION OF OFFICER 1 FAIL TO STOP AT DIRECTION OF OFFICER 2 LEAVE SCENE OF ACCIDENT RECKLESS DRIVING REMOVE/FALSIFY VEH ID NUMBER TAMPERING WITH VEHICLE TOTAL  PERSON  ASSAULT 1 ASSAULT 2 ASSAULT 3 ASSAULT 4 ATTEMPTED ASSAULT 1 ATTEMPTED ASSAULT 1 ATTEMPTED ASSAULT 3 ATTEMPTED ENDGR WELFARE MINOR ATTEMPTED KIDNAPPING	(		_
MISCONDUCT- CONTROLLED SUBSTANCE 4 MISCONDUCT- CONTROLLED SUBSTANCE 5 MISCONDUCT- CONTROLLED SUBSTANCE 6 TOTAL  FEDERAL INMATE FEDERAL INMATE TOTAL  MOTOR VEHICLE  ATTEMPTED FAIL TO STOP AT DIRECTION OF OF ATTEMPTED FEL TITLE/REGIST CMV-DRIVE WITH INVALID LICENSE DRIVE W/ LICENSE CANC/SUSP/REVOKED/LIM FAIL TO STOP AT DIRECTION OF OFFICER 1 FAIL TO STOP AT DIRECTION OF OFFICER 2 LEAVE SCENE OF ACCIDENT RECKLESS DRIVING REMOVE/FALSIFY VEH ID NUMBER TAMPERING WITH VEHICLE TOTAL  PERSON  ASSAULT 1 ASSAULT 2 ASSAULT 3 ASSAULT 4 ATTEMPTED ASSAULT 1 ATTEMPTED ASSAULT 2 ATTEMPTED ASSAULT 3 ATTEMPTED ASSAULT 3 ATTEMPTED ENDGR WELFARE MINOR ATTEMPTED KIDNAPPING	g		
MISCONDUCT- CONTROLLED SUBSTANCE 5 MISCONDUCT- CONTROLLED SUBSTANCE 6 TOTAL  FEDERAL INMATE FEDERAL INMATE TOTAL  MOTOR VEHICLE  ATTEMPTED FAIL TO STOP AT DIRECTION OF OF ATTEMPTED FEL TITLE/REGIST CMV-DRIVE WITH INVALID LICENSE DRIVE W/ LICENSE CANC/SUSP/REVOKED/LIM FAIL TO STOP AT DIRECTION OF OFFICER 1 FAIL TO STOP AT DIRECTION OF OFFICER 2 LEAVE SCENE OF ACCIDENT RECKLESS DRIVING REMOVE/FALSIFY VEH ID NUMBER TAMPERING WITH VEHICLE TOTAL  PERSON  ASSAULT 1 ASSAULT 2 ASSAULT 3 ASSAULT 4 ATTEMPTED ASSAULT 1 ATTEMPTED ASSAULT 3 ATTEMPTED ASSAULT 3 ATTEMPTED ENDGR WELFARE MINOR ATTEMPTED KIDNAPPING	6		
MISCONDUCT- CONTROLLED SUBSTANCE 6 TOTAL  FEDERAL INMATE  FEDERAL INMATE  TOTAL  MOTOR VEHICLE  ATTEMPTED FAIL TO STOP AT DIRECTION OF OF ATTEMPTED FEL TITLE/REGIST  CMV-DRIVE WITH INVALID LICENSE  DRIVE W/ LICENSE CANC/SUSP/REVOKED/LIM  FAIL TO STOP AT DIRECTION OF OFFICER 1  FAIL TO STOP AT DIRECTION OF OFFICER 2  LEAVE SCENE OF ACCIDENT  RECKLESS DRIVING  REMOVE/FALSIFY VEH ID NUMBER  TAMPERING WITH VEHICLE  TOTAL  PERSON  ASSAULT 1  ASSAULT 2  ASSAULT 3  ASSAULT 4  ATTEMPTED ASSAULT 1  ATTEMPTED ASSAULT 2  ATTEMPTED ASSAULT 3  ATTEMPTED ENDGR WELFARE MINOR  ATTEMPTED KIDNAPPING	4		
FEDERAL INMATE  FEDERAL INMATE  TOTAL  MOTOR VEHICLE  ATTEMPTED FAIL TO STOP AT DIRECTION OF OF ATTEMPTED FEL TITLE/REGIST  CMV-DRIVE WITH INVALID LICENSE  DRIVE W/ LICENSE CANC/SUSP/REVOKED/LIM  FAIL TO STOP AT DIRECTION OF OFFICER 1  FAIL TO STOP AT DIRECTION OF OFFICER 2  LEAVE SCENE OF ACCIDENT  RECKLESS DRIVING  REMOVE/FALSIFY VEH ID NUMBER  TAMPERING WITH VEHICLE  TOTAL  PERSON  ASSAULT 1  ASSAULT 2  ASSAULT 3  ASSAULT 4  ATTEMPTED ASSAULT 1  ATTEMPTED ASSAULT 2  ATTEMPTED ASSAULT 3  ATTEMPTED ASSAULT 3  ATTEMPTED ENDGR WELFARE MINOR  ATTEMPTED KIDNAPPING	4		
FEDERAL INMATE TOTAL  MOTOR VEHICLE  ATTEMPTED FAIL TO STOP AT DIRECTION OF OF ATTEMPTED FEL TITLE/REGIST CMV-DRIVE WITH INVALID LICENSE DRIVE W/ LICENSE CANC/SUSP/REVOKED/LIM FAIL TO STOP AT DIRECTION OF OFFICER 1 FAIL TO STOP AT DIRECTION OF OFFICER 2 LEAVE SCENE OF ACCIDENT RECKLESS DRIVING REMOVE/FALSIFY VEH ID NUMBER TAMPERING WITH VEHICLE TOTAL  PERSON  ASSAULT 1 ASSAULT 2 ASSAULT 3 ASSAULT 4 ATTEMPTED ASSAULT 1 ATTEMPTED ASSAULT 2 ATTEMPTED ASSAULT 3 ATTEMPTED ENDGR WELFARE MINOR ATTEMPTED KIDNAPPING	1		
MOTOR VEHICLE  ATTEMPTED FAIL TO STOP AT DIRECTION OF OF ATTEMPTED FEL TITLE/REGIST  CMV-DRIVE WITH INVALID LICENSE  DRIVE W/ LICENSE CANC/SUSP/REVOKED/LIM  FAIL TO STOP AT DIRECTION OF OFFICER 1  FAIL TO STOP AT DIRECTION OF OFFICER 2  LEAVE SCENE OF ACCIDENT  RECKLESS DRIVING  REMOVE/FALSIFY VEH ID NUMBER  TAMPERING WITH VEHICLE  TOTAL  PERSON  ASSAULT 1  ASSAULT 2  ASSAULT 3  ASSAULT 4  ATTEMPTED ASSAULT 1  ATTEMPTED ASSAULT 2  ATTEMPTED ASSAULT 3  ATTEMPTED ENDGR WELFARE MINOR  ATTEMPTED KIDNAPPING	30	127	
MOTOR VEHICLE  ATTEMPTED FAIL TO STOP AT DIRECTION OF OF ATTEMPTED FEL TITLE/REGIST  CMV-DRIVE WITH INVALID LICENSE  DRIVE W/ LICENSE CANC/SUSP/REVOKED/LIM  FAIL TO STOP AT DIRECTION OF OFFICER 1  FAIL TO STOP AT DIRECTION OF OFFICER 2  LEAVE SCENE OF ACCIDENT  RECKLESS DRIVING  REMOVE/FALSIFY VEH ID NUMBER  TAMPERING WITH VEHICLE  TOTAL  PERSON  ASSAULT 1  ASSAULT 2  ASSAULT 3  ASSAULT 4  ATTEMPTED ASSAULT 1  ATTEMPTED ASSAULT 2  ATTEMPTED ASSAULT 3  ATTEMPTED ENDGR WELFARE MINOR  ATTEMPTED KIDNAPPING	22		
ATTEMPTED FEL TITLE/REGIST CMV-DRIVE WITH INVALID LICENSE DRIVE W/ LICENSE CANC/SUSP/REVOKED/LIM FAIL TO STOP AT DIRECTION OF OFFICER 1 FAIL TO STOP AT DIRECTION OF OFFICER 2 LEAVE SCENE OF ACCIDENT RECKLESS DRIVING REMOVE/FALSIFY VEH ID NUMBER TAMPERING WITH VEHICLE TOTAL  PERSON ASSAULT 1 ASSAULT 2 ASSAULT 3 ASSAULT 4 ATTEMPTED ASSAULT 1 ATTEMPTED ASSAULT 2 ATTEMPTED ASSAULT 3 ATTEMPTED ENDGR WELFARE MINOR ATTEMPTED KIDNAPPING	22		188
CMV-DRIVE WITH INVALID LICENSE DRIVE W/ LICENSE CANC/SUSP/REVOKED/LIM FAIL TO STOP AT DIRECTION OF OFFICER 1 FAIL TO STOP AT DIRECTION OF OFFICER 2 LEAVE SCENE OF ACCIDENT RECKLESS DRIVING REMOVE/FALSIFY VEH ID NUMBER TAMPERING WITH VEHICLE TOTAL  PERSON ASSAULT 1 ASSAULT 2 ASSAULT 3 ASSAULT 4 ATTEMPTED ASSAULT 1 ATTEMPTED ASSAULT 2 ATTEMPTED ASSAULT 3 ATTEMPTED ENDGR WELFARE MINOR ATTEMPTED KIDNAPPING			2
DRIVE W/ LICENSE CANC/SUSP/REVOKED/LIM FAIL TO STOP AT DIRECTION OF OFFICER 1 FAIL TO STOP AT DIRECTION OF OFFICER 2 LEAVE SCENE OF ACCIDENT RECKLESS DRIVING REMOVE/FALSIFY VEH ID NUMBER TAMPERING WITH VEHICLE TOTAL  PERSON ASSAULT 1 ASSAULT 2 ASSAULT 3 ASSAULT 4 ATTEMPTED ASSAULT 1 ATTEMPTED ASSAULT 2 ATTEMPTED ASSAULT 3 ATTEMPTED ENDGR WELFARE MINOR ATTEMPTED KIDNAPPING	(	=	1
FAIL TO STOP AT DIRECTION OF OFFICER 1 FAIL TO STOP AT DIRECTION OF OFFICER 2 LEAVE SCENE OF ACCIDENT RECKLESS DRIVING REMOVE/FALSIFY VEH ID NUMBER TAMPERING WITH VEHICLE TOTAL  PERSON ASSAULT 1 ASSAULT 2 ASSAULT 3 ASSAULT 4 ATTEMPTED ASSAULT 1 ATTEMPTED ASSAULT 2 ATTEMPTED ASSAULT 3 ATTEMPTED ENDGR WELFARE MINOR ATTEMPTED KIDNAPPING	1	_	
FAIL TO STOP AT DIRECTION OF OFFICER 2 LEAVE SCENE OF ACCIDENT RECKLESS DRIVING REMOVE/FALSIFY VEH ID NUMBER TAMPERING WITH VEHICLE TOTAL  PERSON ASSAULT 1 ASSAULT 2 ASSAULT 3 ASSAULT 4 ATTEMPTED ASSAULT 1 ATTEMPTED ASSAULT 2 ATTEMPTED ASSAULT 3 ATTEMPTED ENDGR WELFARE MINOR ATTEMPTED KIDNAPPING	1		
LEAVE SCENE OF ACCIDENT RECKLESS DRIVING REMOVE/FALSIFY VEH ID NUMBER TAMPERING WITH VEHICLE TOTAL  PERSON ASSAULT 1 ASSAULT 2 ASSAULT 3 ASSAULT 4 ATTEMPTED ASSAULT 1 ATTEMPTED ASSAULT 2 ATTEMPTED ASSAULT 3 ATTEMPTED ENDGR WELFARE MINOR ATTEMPTED KIDNAPPING			
RECKLESS DRIVING REMOVE/FALSIFY VEH ID NUMBER TAMPERING WITH VEHICLE TOTAL  PERSON  ASSAULT 1 ASSAULT 2 ASSAULT 3 ASSAULT 4 ATTEMPTED ASSAULT 1 ATTEMPTED ASSAULT 2 ATTEMPTED ASSAULT 3 ATTEMPTED ENDGR WELFARE MINOR ATTEMPTED KIDNAPPING	1	-	
REMOVE/FALSIFY VEH ID NUMBER TAMPERING WITH VEHICLE TOTAL  PERSON  ASSAULT 1 ASSAULT 2 ASSAULT 3 ASSAULT 4 ATTEMPTED ASSAULT 1 ATTEMPTED ASSAULT 2 ATTEMPTED ASSAULT 3 ATTEMPTED ENDGR WELFARE MINOR ATTEMPTED KIDNAPPING	2		
TAMPERING WITH VEHICLE  TOTAL  PERSON  ASSAULT 1  ASSAULT 2  ASSAULT 3  ASSAULT 4  ATTEMPTED ASSAULT 1  ATTEMPTED ASSAULT 2  ATTEMPTED ASSAULT 3  ATTEMPTED ENDGR WELFARE MINOR  ATTEMPTED KIDNAPPING	(		
TOTAL  PERSON  ASSAULT 1  ASSAULT 2  ASSAULT 3  ASSAULT 4  ATTEMPTED ASSAULT 1  ATTEMPTED ASSAULT 2  ATTEMPTED ASSAULT 3  ATTEMPTED ASSAULT 3  ATTEMPTED ENDGR WELFARE MINOR  ATTEMPTED KIDNAPPING	(		
PERSON  ASSAULT 1  ASSAULT 2  ASSAULT 3  ASSAULT 4  ATTEMPTED ASSAULT 1  ATTEMPTED ASSAULT 2  ATTEMPTED ASSAULT 3  ATTEMPTED ENDGR WELFARE MINOR  ATTEMPTED KIDNAPPING	(	+	
ASSAULT 2 ASSAULT 3 ASSAULT 4 ATTEMPTED ASSAULT 1 ATTEMPTED ASSAULT 2 ATTEMPTED ASSAULT 3 ATTEMPTED ENDGR WELFARE MINOR ATTEMPTED KIDNAPPING	7		
ASSAULT 3 ASSAULT 4 ATTEMPTED ASSAULT 1 ATTEMPTED ASSAULT 2 ATTEMPTED ASSAULT 3 ATTEMPTED ENDGR WELFARE MINOR ATTEMPTED KIDNAPPING		1	
ASSAULT 4 ATTEMPTED ASSAULT 1 ATTEMPTED ASSAULT 2 ATTEMPTED ASSAULT 3 ATTEMPTED ENDGR WELFARE MINOR ATTEMPTED KIDNAPPING	10		
ATTEMPTED ASSAULT 1 ATTEMPTED ASSAULT 2 ATTEMPTED ASSAULT 3 ATTEMPTED ENDGR WELFARE MINOR ATTEMPTED KIDNAPPING	14		
ATTEMPTED ASSAULT 2 ATTEMPTED ASSAULT 3 ATTEMPTED ENDGR WELFARE MINOR ATTEMPTED KIDNAPPING	32		258
ATTEMPTED ASSAULT 3 ATTEMPTED ENDGR WELFARE MINOR ATTEMPTED KIDNAPPING	(		2
ATTEMPTED ENDGR WELFARE MINOR ATTEMPTED KIDNAPPING	(		
ATTEMPTED KIDNAPPING	(		1
	(		1
ATTEMPTED MURDER 2			1
	(		1
ATTEMPTED ROBBERY 2	(		1
CHILD NEGLECT COERCION	(		

### Counts of Offenses for Offenders in Institutions by Class, Description, and Offender Sex: July 1, 2020 (cont'd)

Offense Class	Offense Description	Female	Male	Total
PERSON	CONSPIRACY ROBBERY 1	2	2	4
(cont'd)	CRIMINALLY NEGLIGENT HOMICIDE	0	4	4
	HARASSMENT 1	0	11	11
	HARASSMENT 2	4	23	27
	KIDNAPPING	4	42	46
	MANSLAUGHTER	2	33	35
	MURDER 1	10		241
	MURDER 2	21	185	206
	RECKLESS ENDANGERMENT	0	7	7
	RESIST POLICE OFFICER-RESISTING ARREST	0	1	1
	ROBBERY 1	6	79	85
	ROBBERY 2	4	37	41
	STALKING 1	0	_	3
	TOTAL	114	1180	1294
PROBATION/PAROLE	PROBATION/PAROLE	55	477	532
	TOTAL	55	477	532
PROPERTY	ARSON 1	0	4	4
	ARSON 2	1	3	4
	ARSON 3	0	1	1
	ATTEMPTED ARSON 2	0	3	3
	ATTEMPTED AUTO THEFT 1ST	1	10	11
	ATTEMPTED BURGLARY 1	0	3	3
	ATTEMPTED BURGLARY 2	1	5	6
	ATTEMPTED CRIMINAL MISCHIEF 3	0	3	3
	ATTEMPTED FORGERY 1	0	3	3
	ATTEMPTED FORGERY 2	2	1	3
	ATTEMPTED THEFT 1	0	1	1
	ATTEMPTED THEFT 2	2	7	9
	BURGLARY 1	4	53	57
	BURGLARY 2	1	24	25
	CONCEAL MERCHANDISE	2	11	13
	CRIMINAL IMPERSONATION 2	1	0	1
	CRIMINAL MISCHIEF 1	0		1
	CRIMINAL MISCHIEF 2	0	=	1
	CRIMINAL MISCHIEF 3	2	16	18
	CRIMINAL MISCHIEF 4	4		47
	CRIMINAL MISCHIEF 5	0	_	8
	CRIMINAL TRESPASS 1	2	14	16
	CRIMINAL TRESPASS 2	1	16	17
	CRIMINALLY NEGLIGENT BURNING 2	0	3	3
	DAMAGE PROPERTY-VALUE UNDER \$250	0		1
	DISOBEY LAWFUL ORDER OF PUBLIC OFFICER	0		1
	FORGERY 1	1	2	3
	FORGERY 2	2	7	9
	FORGERY 3	1	1	2
	FRAUD USE OF ACCESS DEVICE	1	4	5
	LARCENY	0		5
	MALICIOUS DESTRUCTION OF PROPERTY	0	2	2

### Counts of Offenses for Offenders in Institutions by Class, Description, and Offender Sex: July 1, 2020 (cont'd)

Offense Class	Offense Description	Female	Male	Total
PROPERTY	OBSTRUCT INVESTIGATION BY FLEEING	0	1	1
(cont'd)	SCHEME TO DEFRAUD	0	1	1
	THEFT 1	0	2	2
	THEFT 2	5	47	52
	THEFT 3	4	18	22
	THEFT 4	4	12	16
	UNLAWFUL POSSESSION - VALUE \$750+	1	0	1
	VEHICLE TAMPERING	0	4	4
	VEHICLE THEFT 1	7	61	68
	VEHICLE THEFT 2	0	4	4
	TOTAL	50	407	457
PUBLIC ORDER/ADMIN	ATTEMPTED ESCAPE 2	3	9	12
	ATTEMPTED PERJURY	0	1	1
	ATTEMPTED TAMPERING W/PHYSICAL EVIDENCE	1	1	2
	ATTEMPTED TERROR THREAT 2-CAUSE FEAR PERSON INJURY	1	1	2
	CONTRIBUTING TO DELINQUENCY OF MINOR	1	0	1
	CRIMINAL TRESPASS 1	0	3	3
	CRIMINAL TRESPASS 2	1	11	12
	CRUELTY TO ANIMALS	0	3	3
	DISORDERLY CONDUCT	3	12	15
	ELUDING A POLICE OFFICER	0	1	1
	ENTER/REMAIN BUISNESS PROPERTY	2	13	15
	ESCAPE 2	2	22	24
	ESCAPE 3	5	5	10
	ESCAPE 4	0	5	5
	ESCAPE/ATTEMPT TO ESCAPE	0	1	1
	FAIL TO APPEAR	2	17	19
	FAIL TO COMPLY	3	17	20
	FAILURE TO REGISTER AS SEX OFFENDER 1	0	13	13
	FAILURE TO REGISTER AS SEX OFFENDER 2	0	23	23
	FALSE ID	1	15	16
	FALSE INFORMATION/STATEMENT	1	3	4
	FUGITIVE FROM JUSTICE	1	4	5
	INDECENT VIEWING	0	2	2
	INSURANCE OR OTHER SECURITY REQUIRED	0	1	1
	INTERFERENCE	0	9	9
	INTERSTATE CUSTODY COMPACT	0	3	3
	MAKING A FALSE REPORT	2	17	19
	OBSTRUCT PEDESTRIAN OR VEHICULAR TRAFFIC	0	1	1
	PERJURY	1	1	2
	PROMOTING CONTRABAND 1	1	12	13
	PROMOTING CONTRABAND 2	0	2	2
	RESIST/INTERFERE WITH ARREST	3	18	21
	RIOT	0	3	3
	TAMPERING W/ PHYSICAL EVIDENCE	1	3	4
	TAMPERING W/ WITNESS 1	0	3	3
	TERRORISTIC THREATENING 2	2	6	8
	UNAUTHORIZED ENTRY	0	4	4

### Counts of Offenses for Offenders in Institutions by Class, Description, and Offender Sex: July 1, 2020 (cont'd)

Offense Class	Offense Description	Female	Male	Total
PUBLIC ORDER/ADMIN	UNLAWFUL CONTACT 1	2	20	22
(cont'd)	UNLAWFUL CONTACT 2	0	5	5
	UNLAWFUL EVASION 1	0	12	12
	UNLAWFUL EVASION 2	2	2	4
	VIOLATE CONDITIONS OF RELEASE	23	92	115
	VIOLATE PROTECTIVE ORDER	5	22	27
	VIOLATION OF CITY ORDINANCE	0	1	1
	TOTAL	69	419	488
SEX/NON-REGISTERABLE	FAMILY VIOLENCE	0	3	3
	INDECENT EXPOSURE 2	2	1	3
	TOTAL	2	4	6
SEX/REGISTERABLE	ATTEMPTED SEX ABUSE MINOR 1	0	30	30
	ATTEMPTED SEX ABUSE MINOR 2	0	29	29
	ATTEMPTED SEX ABUSE MINOR 3	0	1	1
	ATTEMPTED SEX ASSAULT 1	0	14	14
	ATTEMPTED SEX ASSAULT 2	0	18	18
	ATTEMPTED SEX ASSAULT 3	0	2	2
	DISTRIBUTE CHILD PORNOGRAPHY	0	4	4
	ENTICEMENT OF MINOR UNDER 16	0	1	1
	INCEST	0	2	2
	INDECENT EXPOSURE 1	0	9	9
	INDECENT EXPOSURE 2 - VICTIM UNDER 16	0	1	1
	ONLINE ENTICEMENT OF A MINOR	0	3	3
	POSSESS CHILD PORNOGRAPHY	0	32	32
	SEX TRAFFICKING 1	0	2	2
	SEX TRAFFICKING 2	0	2	2
	SEXUAL ABUSE OF MINOR 1	4	192	196
	SEXUAL ABUSE OF MINOR 2	3	161	164
	SEXUAL ABUSE OF MINOR 3	0	10	10
	SEXUAL ASSAULT 1	2	150	152
	SEXUAL ASSAULT 2	0	68	68
	SEXUAL ASSAULT 3	0	27	27
	SOLICITATION SEX ASSAULT 2	1	0	1
	UNLWFL EXPLOIT OF MINOR -MAKE CHILD PORN	0	7	7
	TOTAL	10	765	775
WEAPONS	ATTEMPTED MISC/WEAPONS 2	0	1	1
	ATTEMPTED MISC/WEAPONS 3	1	4	5
	MISCONDUCT INVOLVING WPNS 1	0	6	6
	MISCONDUCT INVOLVING WPNS 2	0	9	9
	MISCONDUCT INVOLVING WPNS 3	1	40	41
	MISCONDUCT INVOLVING WPNS 4	0	5	5
	MISCONDUCT INVOLVING WPNS 5	0	1	1
	TOTAL	2	66	68

## Counts of Offenses for Offenders in Institutions by Class, Description, and Offender Sex: July 1, 2020 (cont'd)

Offense Class	Offense Description	Female	Male	Total
PUBLIC ORDER/ADMIN	UNLAWFUL CONTACT 1	2	20	22
(cont'd)	UNLAWFUL CONTACT 2	0	5	5
	UNLAWFUL EVASION 1	0	12	12
	UNLAWFUL EVASION 2	2	2	4
	VIOLATE CONDITIONS OF RELEASE	23	92	115
	VIOLATE PROTECTIVE ORDER	5	22	27
	VIOLATION OF CITY ORDINANCE	0	1	1
	TOTAL	69	419	488
SEX/NON-REGISTERABLE	FAMILY VIOLENCE	0	3	3
	INDECENT EXPOSURE 2	2	1	3
	TOTAL	2	4	6
SEX/REGISTERABLE	ATTEMPTED SEX ABUSE MINOR 1	0	30	30
,	ATTEMPTED SEX ABUSE MINOR 2	0	29	29
	ATTEMPTED SEX ABUSE MINOR 3	0	1	1
	ATTEMPTED SEX ASSAULT 1	0	14	14
	ATTEMPTED SEX ASSAULT 2	0	18	18
	ATTEMPTED SEX ASSAULT 3	0	2	2
	DISTRIBUTE CHILD PORNOGRAPHY	0	4	4
	ENTICEMENT OF MINOR UNDER 16	0	1	1
	INCEST	0	2	2
	INDECENT EXPOSURE 1	0	9	9
	INDECENT EXPOSURE 2 - VICTIM UNDER 16	0	1	1
	ONLINE ENTICEMENT OF A MINOR	0	3	3
	POSSESS CHILD PORNOGRAPHY	0	32	32
	SEX TRAFFICKING 1	0	2	2
	SEX TRAFFICKING 2	0	2	2
	SEXUAL ABUSE OF MINOR 1	4	192	196
	SEXUAL ABUSE OF MINOR 2	3	161	164
	SEXUAL ABUSE OF MINOR 3	0	10	10
	SEXUAL ASSAULT 1	2	150	152
	SEXUAL ASSAULT 2	0	68	68
	SEXUAL ASSAULT 3	0	27	27
	SOLICITATION SEX ASSAULT 2	1	0	1
	UNLWFL EXPLOIT OF MINOR -MAKE CHILD PORN	0	7	7
	TOTAL	10	765	775
WEAPONS	ATTEMPTED MISC/WEAPONS 2	0	1	1
	ATTEMPTED MISC/WEAPONS 3	1	4	5
	MISCONDUCT INVOLVING WPNS 1	0	6	6
	MISCONDUCT INVOLVING WPNS 2	0	9	9
	MISCONDUCT INVOLVING WPNS 3	1	40	41
	MISCONDUCT INVOLVING WPNS 4	0	5	5
	MISCONDUCT INVOLVING WPNS 5	0	1	1
	TOTAL	2	66	68

### Counts and Percentages of Offenders in Institutions by Offense Class, Race, and Offender Sex: July 1, 2020

Offense Class	Race/Ethnicity	Female	Female	Male	Male	Total	Total
			Percent		Percent		Percent
ALCOHOL	ALASKA NATIVE	13	54.17%	71	46.10%	84	47.19%
	ASIAN/PACIFIC ISLAND	2	8.33%	3	1.95%	5	2.81%
	BLACK	1	4.17%	10	6.49%	11	6.18%
	CAUCASIAN	8	33.33%	64	41.56%	72	40.45%
	HISPANIC/LATINO	0	0.00%	4	2.60%	4	2.25%
	OTHER/UNKNOWN	0	0.00%	2	1.30%	2	1.12%
	TOTAL	24	100.00%	154	100.00%	178	100.00%
DRUGS	ALASKA NATIVE	9	30.00%	24	18.90%	33	21.02%
	ASIAN/PACIFIC ISLAND	3	10.00%	4	3.15%	7	4.46%
	BLACK	2	6.67%	16	12.60%	18	11.46%
	CAUCASIAN	15	50.00%	81	63.78%	96	61.15%
	HISPANIC/LATINO	1	3.33%	1	0.79%	2	1.27%
	OTHER/UNKNOWN	0	0.00%	1	0.79%	1	0.64%
	TOTAL	30	100.00%	127	100.00%	157	100.00%
FEDERAL INMATE	ALASKA NATIVE	4	18.18%	19	11.45%	23	12.23%
	ASIAN/PACIFIC ISLAND	4	18.18%	23	13.86%	27	14.36%
	BLACK	4	18.18%	38	22.89%	42	22.34%
	CAUCASIAN	7	31.82%	64	38.55%	71	37.77%
	HISPANIC/LATINO	3	13.64%	16	9.64%	19	10.11%
	OTHER/UNKNOWN	0	0.00%	6	3.61%	6	3.19%
	TOTAL	22	100.00%	166	100.00%	188	100.00%
MOTOR VEHICLE	ALASKA NATIVE	2	28.57%	23	21.50%	25	21.93%
	ASIAN/PACIFIC ISLAND	0	0.00%	7	6.54%	7	6.14%
	BLACK	1	14.29%	7	6.54%	8	7.02%
	CAUCASIAN	3	42.86%	64	59.81%	67	58.77%
	HISPANIC/LATINO	1	14.29%	4	3.74%	5	4.39%
	OTHER/UNKNOWN	0	0.00%	2	1.87%	2	1.75%
	TOTAL	7	100.00%	107	100.00%	114	100.00%
PERSON	ALASKA NATIVE	56	49.12%	499	42.29%	555	42.89%
	ASIAN/PACIFIC ISLAND	8	7.02%	65	5.51%	73	5.64%
	BLACK	7	6.14%	149	12.63%	156	12.06%
	CAUCASIAN	40	35.09%	426	36.10%	466	36.01%
	HISPANIC/LATINO	3	2.63%	35	2.97%	38	2.94%
	OTHER/UNKNOWN	0	0.00%	6	0.51%	6	0.46%
	TOTAL	114	100.00%	1180	100.00%	1294	100.00%

# Counts and Percentages of Offenders in Institutions by Offense Class, Race, and Offender Sex: July 1, 2020 (cont'd)

Offense Class	Race/Ethnicity	Female	Female	Male	Male	Total	Total
			Percent		Percent		Percent
PROBATION/PAROLE	ALASKA NATIVE	28	50.91%	235	49.27%	263	49.44%
	ASIAN/PACIFIC ISLAND	2	3.64%	15	3.14%	17	3.20%
	BLACK	3	5.45%	30	6.29%	33	6.20%
	CAUCASIAN	19	34.55%	188	39.41%	207	38.91%
	HISPANIC/LATINO	3	5.45%	6	1.26%	9	1.69%
	OTHER/UNKNOWN	0	0.00%	3	0.63%	3	0.56%
	TOTAL	55	100.00%	477	100.00%	532	100.00%
PROPERTY	ALASKA NATIVE	17	34.00%	133	32.68%	150	32.82%
	ASIAN/PACIFIC ISLAND	1	2.00%	26	6.39%	27	5.91%
	BLACK	2	4.00%	35	8.60%	37	8.10%
	CAUCASIAN	28	56.00%	204	50.12%	232	50.77%
	HISPANIC/LATINO	0	0.00%	7	1.72%	7	1.53%
	OTHER/UNKNOWN	2	4.00%	2	0.49%	4	0.88%
	TOTAL	50	100.00%	407	100.00%	457	100.00%
PUBLIC ORDER/ADMIN	ALASKA NATIVE	33	47.83%	153	36.52%	186	38.11%
	ASIAN/PACIFIC ISLAND	2	2.90%	23	5.49%	25	5.12%
	BLACK	2	2.90%	62	14.80%	64	13.11%
	CAUCASIAN	32	46.38%	166	39.62%	198	40.57%
	HISPANIC/LATINO	0	0.00%	13	3.10%	13	2.66%
	OTHER/UNKNOWN	0	0.00%	2	0.48%	2	0.41%
	TOTAL	69	100.00%	419	100.00%	488	100.00%
SEXNON-REGISTERABLE	ALASKA NATIVE	1	50.00%	3	75.00%	4	66.67%
	ASIAN/PACIFIC ISLAND	0	0.00%	0	0.00%	0	0.00%
	BLACK	0	0.00%	0	0.00%	0	0.00%
	CAUCASIAN	1	50.00%	0	0.00%	1	16.67%
	HISPANIC/LATINO	0	0.00%	0	0.00%	0	0.00%
	OTHER/UNKNOWN	0	0.00%	1	25.00%	1	16.67%
	TOTAL	2	100.00%	4	100.00%	6	100.00%
SEXREGISTERABLE	ALASKA NATIVE	3	30.00%	347	45.36%	350	45.16%
	ASIAN/PACIFIC ISLAND	0	0.00%	32	4.18%	32	4.13%
	BLACK	2	20.00%	55	7.19%	57	7.35%
	CAUCASIAN	4	40.00%	303	39.61%	307	39.61%
	HISPANIC/LATINO	1	10.00%	19	2.48%	20	2.58%
	OTHER/UNKNOWN	0	0.00%	9	1.18%	9	1.16%
	TOTAL	10	100.00%	765	100.00%	775	100.00%

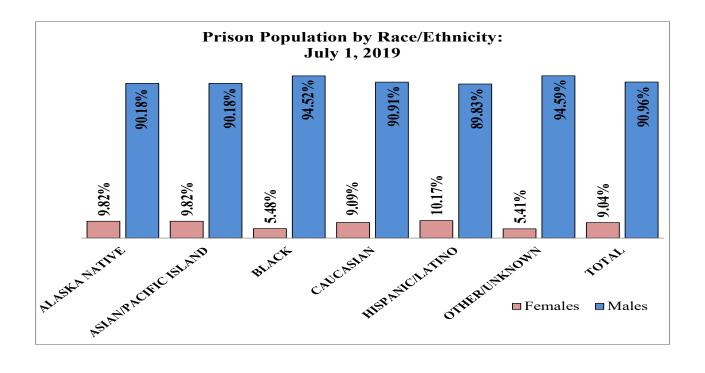
# Counts and Percentages of Offenders in Institutions by Offense Class, Race, and Offender Sex: July 1, 2020 (cont'd)

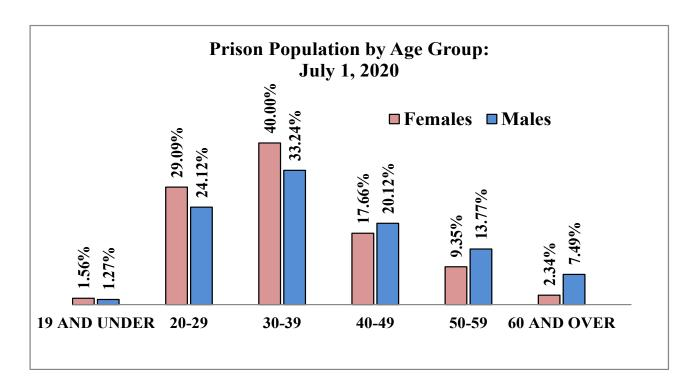
Offense Class	Race/Ethnicity	Female	Female	Male	Male	Total	Total
			Percent		Percent		Percent
WEAPONS	ALASKA NATIVE	0	0.00%	17	25.76%	17	25.00%
	ASIAN/PACIFIC ISLAND	0	0.00%	4	6.06%	4	5.88%
	BLACK	0	0.00%	12	18.18%	12	17.65%
	CAUCASIAN	2	100.00%	31	46.97%	33	48.53%
	HISPANIC/LATINO	0	0.00%	1	1.52%	1	1.47%
	OTHER/UNKNOWN	0	0.00%	1	1.52%	1	1.47%
	TOTAL	2	100.00%	66	100.00%	68	100.00%

	Female	Female Percent	Male	Male Percent	Total	Total Percent
TOTAL ALL	385	9.04%	3,872	90.96%	4,257	100.00%

# Counts and Percentages of Offenders in Institutions by Level of Offense: July 1, 2020

Offense Level	Female	Percent of Females to Female Population	Percent of Females to Total Population		Percent of Males to Male Population	Percent of Males to Total Population	Total	Percent of Total Population
FEDERAL	22	5.71%	0.52%	166	4.29%	3.90%	188	4.42%
FELONY	216	56.10%	5.07%	2,747	70.95%	64.53%	2,963	69.60%
MISDEMEANOR	146	37.92%	3.43%	953	24.61%	22.39%	1,099	25.82%
VIOLATION	1	0.26%	0.02%	6	0.15%	0.14%	7	0.16%
TOTAL	385	100.00%	9.04%	3,872	100.00%	90.96%	4,257	100.00%





# Community Residential Centers (CRC's)

#### **CRC Facility Address List**

CRC	Address	City	Zip	Phone
Akeela House*	2804 Bering St.	Anchorage	99503	561-1200
Clitheroe Center*	3600 E 20th Ave.	Anchorage	99508	276-2898
Cordova Center	130 Cordova St.	Anchorage	99501	274-1022
Glacier Manor	5597 Aisek	Juneau	99801	780-4515
Midtown Center	2508 Margies Place	Anchorage	99503	222-6502
Northstar Center	PO Box 80670	Fairbanks	99708	474-4955
Seaside Center	PO Box 2129	Nome	99762	443-6390
Tundra Center	PO Box 485	Bethel	99559	543-3414

#### **Notes:**

Includes information about all offenders incarcerated in CRC's and treatment centers as well as those under electronic monitoring and those who are monitored by CRC's offsite who are entered into the ACOMS database.

Consists of a snapshot of offenders incarcerated and entered into the ACOMS database on or before July 1, 2019.

Alaska Native race category includes a small number of Native Americans not indigenous to Alaska.

Information about offenses is the most serious charge only.

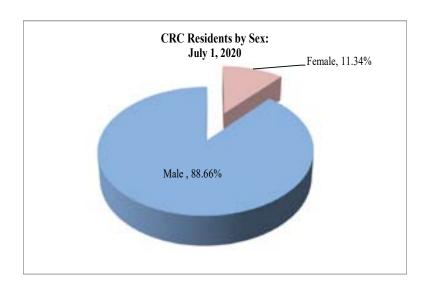
Offense classes are semi-arbitrary.

<sup>\*</sup>Residential Treatment Center.

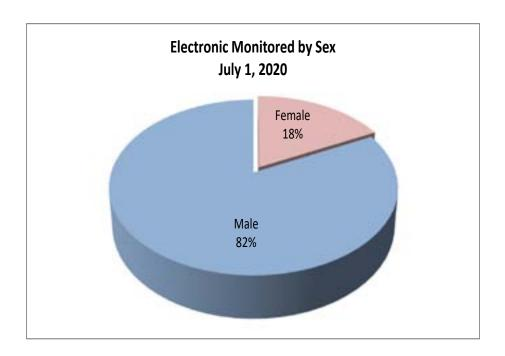
#### Counts of Offenders in Community Residential Centers by Location and **Offender Sex:**

July 1, 2020

CRC's	City	Female	Male	Total
AKEELA HOUSE*	ANCHORAGE	0	0	0
CLITHEROE*	ANCHORAGE	0	0	0
CORDOVA CENTER	ANCHORAGE	1	71	72
GLACIER MANOR	JUNEAU	1	25	26
MIDTOWN CENTER	ANCHORAGE	13	0	13
NORTHSTAR CENTER	FAIRBANKS	6	22	28
PARKVIEW CENTER	ANCHORAGE	0	51	51
SEASIDE CENTER	NOME	1	15	16
TUNDRA CENTER	BETHEL	5	27	32
TOTAL	STATEWIDE	27	211	238



<sup>\*</sup>Residential Treatment Center



Counts of Offenders on Electronic Monitoring by Location and Sex: July 1, 2020

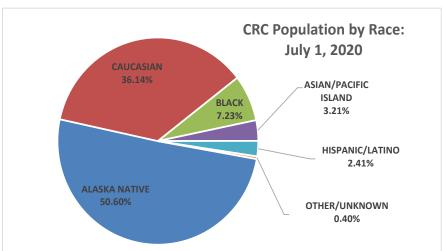
Location	Female	Male	Total
ANCHORAGE	17	65	82
UTQIAGVIK	0	0	0
BETHEL	0	0	0
CORDOVA	0	0	0
FAIRBANKS	5	34	39
JUNEAU	3	15	18
KENAI	1	6	7
KETCHIKAN	0	2	2
KODIAK	0	0	0
NOME	0	0	0
PALMER	3	14	17
SITKA	0	0	0
VALDEZ	0	0	0
TOTAL	29	136	165

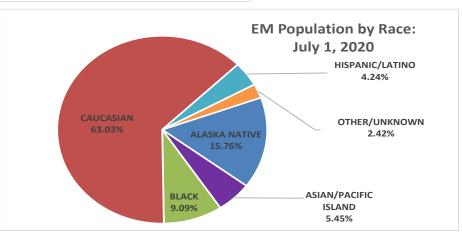
### Counts and Percents of Offenders in Community Residential Centers by Race/Ethnicty and Offender Sex: July 1, 2020

Race/Ethnicity	Female	Female Percent	Male	Male Percent	Total	Total Percent
ALASKA NATIVE	20		106	48.85%	126	
CAUCASIAN	10	31.25%		36.87%		
BLACK	2	6.25%				7.23%
ASIAN/PACIFIC ISLAND	0	0.2376	_	3.69%		3.21%
HISPANIC/LATINO	0	0.00%	_	2.76%	-	2.41%
OTHER/UNKNOWN	0	0.00%	_	0.46%		0.40%
TOTAL	32	100.00%				100.00%

### Counts and Percents of Offenders on Electronic Monitoring by Race/Ethnicty and Offender Sex: July 1, 2020

Race/Ethnicity	Female	Female	Male	<b>Male Percent</b>	Total	Total
		Percent				Percent
ALASKA NATIVE	7	24.14%	19	13.97%	26	15.76%
ASIAN/PACIFIC ISLAND	0	0.00%	9	6.62%	9	5.45%
BLACK	1	3.45%	14	10.29%	15	9.09%
CAUCASIAN	19	65.52%	85	62.50%	104	63.03%
HISPANIC/LATINO	1	3.45%	6	4.41%	7	4.24%
OTHER/UNKNOWN	1	3.45%	3	2.21%	4	2.42%
TOTAL	29	100.00%	136	100.00%	165	100.00%



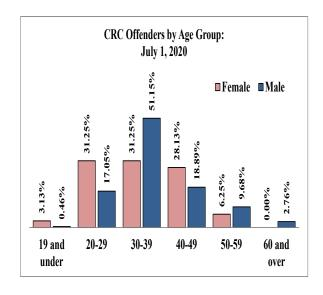


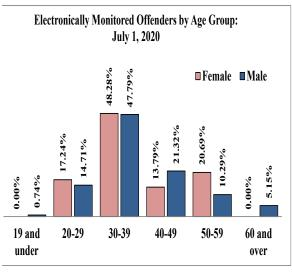
### Count and Percent of Offenders in Community Residential Centers by Age Group and Offender Sex: July 1, 2020

Age Group	Female	Female	Male	Male	Total	Total
		Percent		Percent		Percent
19 AND UNDER	1	3.13%	1	0.46%	2	0.80%
20-24	5	15.63%	7	3.23%	12	4.82%
25-29	5	15.63%	30	13.82%	35	14.06%
30-34	6	18.75%	54	24.88%	60	24.10%
35-39	4	12.50%	57	26.27%	61	24.50%
40-44	5	15.63%	24	11.06%	29	11.65%
45-49	4	12.50%	17	7.83%	21	8.43%
50-54	0	0.00%	9	4.15%	9	3.61%
55-59	2	6.25%	12	5.53%	14	5.62%
60-64	0	0.00%	4	1.84%	4	1.61%
65 AND OVER	0	0.00%	2	0.92%	2	0.80%
TOTAL	32	100.00%	217	100.00%	249	100.00%

## Count and Percent of Offenders on Electronic Monitoring by Age Group and Offender Sex: July 1, 2020

Age Group	Female	Female	Male	Male	Total	Total
		Percent		Percent		Percent
19 AND UNDER	0	0.00%	1	0.74%	1	0.61%
20-24	1	3.45%	8	5.88%	9	5.45%
25-29	4	13.79%	12	8.82%	16	9.70%
30-34	6	20.69%	32	23.53%	38	23.03%
35-39	8	27.59%	33	24.26%	41	24.85%
40-44	3	10.34%	19	13.97%	22	13.33%
45-49	1	3.45%	10	7.35%	11	6.67%
50-54	3	10.34%	7	5.15%	10	6.06%
55-59	3	10.34%	7	5.15%	10	6.06%
60-64	0	0.00%	5	3.68%	5	3.03%
65 AND OVER	0	0.00%	2	1.47%	2	1.21%
TOTAL	29	100.00%	136	100.00%	165	100.00%





# Counts and Percents of Offenders in Community Residential Centers by Length of Stay From Admission and Offender Sex:

July 1, 2020

Months In	Female	Percent of Female CRC Population	Male	Percent of Male CRC Population	Total	Total Percent
1 MONTH OR LESS	10	31.25%	66	30.41%	76	30.52%
2 MONTHS - 6 MONTHS	16	50.00%	79	36.41%	95	38.15%
7 MONTHS - 12 MONTHS	1	3.13%	30	13.82%	31	12.45%
13 MONTHS - 24 MONTHS	2	6.25%	23	10.60%	25	10.04%
25 MONTHS - 36 MONTHS	1	3.13%	6	2.76%	7	2.81%
37 MONTHS OR MORE	2	6.25%	13	5.99%	15	6.02%
TOTAL	32	100.00%	217	100.00%	249	100.00%

## Counts and Percents of Offenders on Electronic Monitoring by Length of Stay From Admission and Offender Sex:

July 1, 2020

Months In	Female	Percent of Female EM Population	Male	Percent of Male EM Population	Total	Total Percent
1 MONTH OR LESS	11	37.93%	29	21.32%	40	24.24%
2 MONTHS - 6 MONTHS	8	27.59%	39	28.68%	47	28.48%
7 MONTHS - 12 MONTHS	4	13.79%	20	14.71%	24	14.55%
13 MONTHS - 24 MONTHS	4	13.79%	17	12.50%	21	12.73%
25 MONTHS - 36 MONTHS	2	6.90%	9	6.62%	11	6.67%
37 MONTHS OR MORE	0	0.00%	22	16.18%	22	13.33%
TOTAL	29	100.00%	136	100.00%	165	100.00%

# Counts and Percents of Offenders in Community Residential Centers by Offense Class and Offender Sex: July 1, 2020

Offense Class	Female	Female Percent	Male	Male Percent	Total	Total Percent
ALCOHOL	4	22.22%	14	77.78%	18	7.23%
DRUGS	1	11.11%	8	88.89%	9	3.61%
FISH &GAME VIOLATION	0	0.00%	1	100.00%	1	0.40%
MOTOR VEHICLE	0	0.00%	6	100.00%	6	2.41%
PERSON	11	13.58%	70	86.42%	81	32.53%
PROBATION/PAROLE	7	12.50%	49	87.50%	56	22.49%
PROPERTY	4	11.11%	32	88.89%	36	14.46%
PUBLIC ORDER/ADMIN	4	12.12%	29	87.88%	33	13.25%
WEAPONS	1	11.11%	8	88.89%	9	3.61%
TOTAL	32	12.85%	217	87.15%	249	100.00%

# Counts and Percents of Offenders on Electronic Monitoring by Offense Class and Offender Sex: July 1, 2020

Offense Class	Female	Female Percent	Male	Male Percent	Total	Total Percent
ALCOHOL	14	30.43%	32	69.57%	46	27.88%
DRUGS	4	23.53%	13	76.47%	17	10.30%
MOTOR VEHICLE	1	10.00%	9	90.00%	10	6.06%
PAROLE/PROBATION	1	4.55%	21	95.45%	22	13.33%
PERSON	4	23.53%	13	76.47%	17	10.30%
PROPERTY	2	7.41%	25	92.59%	27	16.36%
PUBLIC ORDER/ADMIN	1	11.11%	8	88.89%	9	5.45%
SEX OFFENSE (REG)	0	0.00%	1	100.00%	1	0.61%
WEAPONS	2	12.50%	14	87.50%	16	9.70%
TOTAL	29	17.58%	136	82.42%	165	100.00%

# Counts of Offenders in Community Residential Centers by Offense Class and Offender Race/Ethnicity July 1, 2020

Offense Class	Alaska Native	Asian/Pacific Islander	Black	Caucasian	Hispanic	Other	Total
ALCOHOL	10	0	2	6	0	0	18
DRUGS	3	0	2	2	2	0	9
FISH &GAME VIOLATION	0	0	0	1	0	0	1
MOTOR VEHICLE	1	0	0	5	0	0	6
PERSON	48	3	3	24	2	1	81
PROBATION/PAROLE	33	2	3	18	0	0	56
PROPERTY	11	0	2	22	1	0	36
PUBLIC ORDER/ADMIN	19	1	2	10	1	0	33
WEAPONS	1	2	4	2	0	0	9
TOTAL	0	0	0	0	0	0	249

# Counts of Offenders on Electronic Monitoring by Offense Class and Offender Race/Ethnicity July 1, 2020

Offense Class	Alaska Native	Asian/Pacific Islander	Black	Caucasian	Hispanic	Other	Total
ALCOHOL	11	2	4	24	2	3	46
DRUGS	3	0	2	12	0	0	17
MOTOR VEHICLE	2	0	1	7	0	0	10
PAROLE/PROBATION	2	1	1	14	3	1	22
PERSON	4	2	2	8	1	0	17
PROPERTY	2	2	3	19	1	0	27
PUBLIC ORDER/ADMIN	1	2	1	5	0	0	9
SEX OFFENSE (REG)	0	0	0	1	0	0	1
WEAPONS	1	0	1	14	0	0	16
TOTAL	0	0	0	0	0	0	165

# Counts and Percents of Offenders in Community Residential Centers by Crime Degree and Offender Sex: July 1, 2020

Offense Level	Females	Percent of Females	Percent of Total	Males	Percent of Males	Percent of Total	Total	Total Percent
Felony	21	65.63%	8.43%	138	63.59%	55.42%	159	63.86%
Misdemeanor	11	34.38%	4.42%	79	36.41%	31.73%	90	36.14%
Total	32	100.00%	12.85%	217	100.00%	84.75%	249	100.00%

### Counts and Percents of Offenders on Electronic Monitoring by Crime Degree and Offender Sex: July 1, 2020

Offense Level	Females	Percent of Females	Percent of Total	Males	Percent of Males	Percent of Total	Total	Total Percent
Felony	18	62.07%	10.91%	102	75.00%	61.82%	120	72.73%
Misdemeanor	11	37.93%	6.67%	34	25.00%	20.61%	45	27.27%
Total	29	100.00%	17.58%	136	100.00%	84.75%	165	100.00%

#### **Probation and Parole**

#### **Notes:**

Includes information about all probationers and parolees under the supervision of the Division of Probation and Parole who are entered into the ACOMS database.

Consists of a snapshot of probationers and parolees entered into the ACOMS database on or before July 1, 2020. Alaska Native race category includes a small number of Native Americans not indigenous to Alaska.

#### Counts and Percentages of Probationers/Parolees Under Supervision by Supervising Authority and by Sex:

July 1, 2020

Office	Female	Female	Male	Male	Total	Total
		Percent		Percent		Percent
ANCH PRE SENT INV UNIT	13	2.38%	60	1.98%	73	2.04%
ANCHORAGE	244	44.61%	1,419	46.83%	1,663	46.49%
UTQIAGVIK	2	0.37%	29	0.96%	31	0.87%
BETHEL	14	2.56%	212	7.00%	226	6.32%
DILLINGHAM	3	0.55%	43	1.42%	46	1.29%
FAIRBANKS	75	13.71%	359	11.85%	434	12.13%
JUNEAU	21	3.84%	114	3.76%	135	3.77%
KENAI	59	10.79%	243	8.02%	302	8.44%
KETCHIKAN	18	3.29%	66	2.18%	84	2.35%
KODIAK	8	1.46%	54	1.78%	62	1.73%
KOTZEBUE	9	1.65%	40	1.32%	49	1.37%
NOME	10	1.83%	71	2.34%	81	2.26%
PALMER	68	12.43%	293	9.67%	361	10.09%
SITKA	3	0.55%	27	0.89%	30	0.84%
TOTAL	547	100.00%	3,030	100.00%	3,577	100.00%

### Counts and Percentages of Probationers/Parolees by Race/Ethnicity by Sex: July 1, 2020

Race/Ethnicity	Female	Female	Male	Male	Total	Total		
		Percent		Percent		Percent		
ALASKA NATIVE	186	34.00%	1,051	34.69%	1,237	34.58%		
ASIAN	14	2.56%	113	3.73%	127	3.55%		
BLACK	24	4.39%	276	9.11%	300	8.39%		
CAUCASIAN	287	52.47%	1,410	46.53%	1,697	47.44%		
HISPANIC/LATINO	13	2.38%	93	3.07%	106	2.96%		
NATIVE HAWAIIAN/PACI	12	2.19%	53	1.75%	65	1.82%		
OTHER/UNKNOWN	11	2.01%	34	1.12%	45	1.26%		
TOTAL	547	100.00%	3,030	100.00%	3,577	100.00%		

## Counts and Percentages of Probationers/Parolees by Age Group by Sex: July 1, 2020

Age Group	Female	Female	Male	Male	Total	Total
		Percent		Percent		Percent
19 AND UNDER	6	1.10%	24	0.79%	30	0.84%
20-24	52	9.51%	303	10.00%	355	9.92%
25-29	114	20.84%	559	18.45%	673	18.81%
30-34	121	22.12%	569	18.78%	690	19.29%
35-39	88	16.09%	506	16.70%	594	16.61%
40-44	71	12.98%	302	9.97%	373	10.43%
45-49	37	6.76%	227	7.49%	264	7.38%
50-54	28	5.12%	181	5.97%	209	5.84%
55-59	21	3.84%	166	5.48%	187	5.23%
60-64	6	1.10%	103	3.40%	109	3.05%
65 AND OVER	3	0.55%	90	2.97%	93	2.60%
TOTAL	547	100.00%	3,030	100.00%	3,577	100.00%

### **Pretrial Supervision**

#### **Notes:**

Includes information on people placed on Pretrial supervision by the Division of Probation and Parole who are entered into the ACOMS database.

Consists of information entered into the ACOMS database on or before July 1, 2020.

Alaska Native race category includes a small number of Native Americans not indigenous to Alaska.

#### PRETRIAL SUPERVISION

#### **Pretrial Counts by Supervision Status on July 1.**

STATUS	2018	2019	2020
COMMUNITY SUPERVISION	1,563	2,134	2,283
PENDING RELEASE*	572	898	1,005
ABSCONDER	65	232	557

<sup>\*</sup>The defendant is incarcerated in prison and must meet additional courtordered obligations before they can be released to Pretrial Community Supervision.

#### Pretrial Supervision by Office by Status: July 1, 2020

PRETRIAL OFFICE	COMMUNITY	ABSCONDER	PENDING
	SUPERVISION		RELEASE
ANCHORAGE PRETRIAL	1,120	404	676
BETHEL PRETRIAL	109	2	17
DILLINGHAM PRETRIAL	0	4	3
FAIRBANKS PRETRIAL	246	31	112
JUNEAU PRETRIAL	152	20	47
KENAI PRETRIAL	215	31	33
KETCHIKAN PRETRIAL	53	7	0

#### Pretrial Supervision by Age Group by Status: July 1, 2020

AGE GROUP	COMMUNITY SUPERVISION	ABSCONDER	PENDING RELEASE
19 AND UNDER	64	6	25
20-24	256	60	130
25-29	414	108	179
30-34	441	130	197
35-39	374	100	171
40-44	239	64	118
45-49	165	35	64
50-54	135	25	67
55-59	101	16	32
60-64	63	11	14
65 AND OVER	31	2	8
TOTAL	2,283	557	1,005

#### Pretrial Supervision by Sex by Status: July 1, 2020

SEX	COMMUNITY SUPERVISION	ABSCONDER	PENDING RELEASE
FEMALE	583	173	132
MALE	1,700	384	873
TOTAL	2,283	557	1,005

#### Pretrial Supervision by Race by Status: July 1, 2020

RACE	COMMUNITY SUPERVISION	ABSCONDER	PENDING RELEASE
ALASKA NATIVE	717	178	356
ASIAN	62	12	27
BLACK	215	59	130
CAUCASIAN	1,058	256	414
HISPANIC/LATINO	92	14	29
NATIVE HAWAIIAN/PACI	61	24	36
OTHER/UNKNOWN	78	14	13
TOTAL	2,283	557	1,005

#### Recidivism

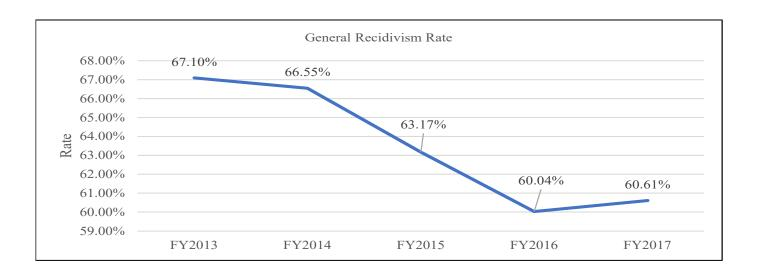
#### **Notes:**

Alaska's general recidivism rates are defined as any person released from custody preceded by a felony conviction (including Probation or Parole Violation) who returns to incarceration within 3 years of release for any conviction type including misdemeanor, felony, or Probation/Parole Violation.

Unless noted, Alaska recidivism rates are 3-year rates. Consequently, the 2020 Offender Profile looks at Fiscal Year 2017 releases. This is to allow for up to 3 years to recidivate.

#### **General Recidivism Rate**

	FY2013	FY2014	FY2015	FY2016	FY2017
3-Year	67.10%	66.55%	63.17%	60.04%	60.61%



#### **General Recidivism by 6-Month Time Periods**

Time From Release to Return to Incarceration	FY2013	FY2014	FY2015	FY2016	FY2017
6 MONTHS	23.48%	25.48%	24.99%	25.19%	27.25%
1 YEAR	41.87%	43.30%	41.94%	39.12%	42.72%
18 MONTHS	52.33%	52.98%	51.41%	48.55%	50.52%
2 YEAR	58.56%	59.77%	56.81%	54.45%	55.39%
30 MONTHS	63.15%	63.43%	60.37%	57.88%	58.58%
3 YEAR	67.10%	66.55%	63.17%	60.04%	60.61%

#### **General Recidivism by Race**

	FY2013	FY2014	FY2015	FY2016	FY2017
ALASKA NATIVE	74.66%	74.30%	71.77%	69.31%	69.71%
ASIAN	59.69%	68.42%	52.25%	53.06%	52.87%
BLACK	62.19%	64.87%	62.96%	54.64%	58.51%
CAUCASIAN	63.30%	60.92%	58.44%	55.95%	54.86%
HISPANIC/LATINO	62.64%	53.09%	55.84%	46.32%	55.17%
NATIVE HAWAIIAN/PACI	52.63%	68.18%	85.19%	62.07%	58.33%
OTHER/UNKNOWN	28.57%	45.46%	29.17%	30.77%	33.33%
TOTAL	67.10%	66.55%	63.17%	60.04%	60.61%

#### **General Recidivism by Offense Class**

	FY2013	FY2014	FY2015	FY2016	FY2017
ALCOHOL	56.25%	56.25%	44.44%	41.86%	38.75%
DRUGS	50.84%	50.74%	51.09%	49.57%	47.60%
MOTOR VEHICLE	67.65%	64.52%	66.67%	40.74%	66.67%
PERSON	59.63%	56.54%	56.84%	52.17%	56.86%
PROBATION/PAROLE	70.82%	68.82%	67.07%	64.14%	64.31%
PROPERTY	64.95%	66.78%	65.66%	63.36%	62.37%
PUBLIC ORDER/ADMIN	59.04%	70.83%	57.53%	58.67%	67.53%
SEX/REGISTERABLE	48.11%	45.56%	39.81%	30.70%	29.29%
UNKNOWN	50.00%	81.48%	56.00%	51.52%	85.71%
WEAPONS	53.33%	45.46%	58.33%	39.13%	52.94%
TOTAL	67.10%	66.55%	63.17%	60.04%	60.61%

#### General Recidivism by Exit Offense Class by Return Offense Class

	RETURN OFFENSE CLASS								
EXIT OFFENSE CLASS RELEASED IN FY2017	АГСОНОГ	DRUGS	MOTOR VEHICLE	PERSON	PROBATION/ PAROLE	PROPERTY	PUBLIC ORDER/ ADMIN	SEX/REGISTERABLE	WEAPONS
ALCOHOL	2.50%	0.00%	3.75%	2.50%	25.00%	1.25%	2.50%	0.00%	1.25%
DRUGS	1.44%	6.25%	0.00%	1.92%	26.44%	5.29%	6.25%	0.00%	0.00%
MOTOR VEHICLE	5.56%	0.00%	13.89%	2.78%	33.33%	2.78%	8.33%	0.00%	0.00%
PERSON	1.18%	0.00%	0.39%	14.12%	36.47%	1.18%	3.14%	0.00%	0.39%
PROBATION/PAROLE	2.07%	0.76%	0.76%	6.46%	46.04%	4.49%	3.08%	0.10%	0.56%
PROPERTY	0.00%	0.70%	0.70%	3.14%	28.57%	25.44%	1.74%	0.00%	2.09%
PUBLIC ORDER/ADMIN	5.19%	1.30%	1.30%	3.90%	35.07%	5.20%	14.29%	0.00%	1.30%
SEX/REGISTERABLE	0.00%	1.01%	0.00%	2.02%	23.23%	0.00%	1.01%	2.02%	0.00%
WEAPONS	5.88%	2.94%	2.94%	2.94%	23.53%	2.94%	5.88%	0.00%	5.88%
TOTAL	1.86%	1.08%	0.91%	6.10%	40.34%	6.01%	3.46%	0.13%	0.72%